



Murata's LQ□ series of chip coils consists of compact, highperformance inductors. Their innovative coil and case structures mean low DC resistance and outstanding high-frequency characteristics. The series is designed for a variety of applications, facilitating component selection for individual circuit requirements.

#### **■PRODUCTS GUIDE**

Λnn	lication	Part Number	Structure	Dimensions			Inductance Range (H) Page									
App		rait Number	Structure	(mm)	(inch)	11	n '	10n	100	1 1	lμ	10µ	100µ	1m	10m	rage
General Range	Frequency	LQH1N		3.2 [1.6	1206			<u> </u>						į	i	
		LQH3N	Wound coil (ferrite core)	3.2	1210			 					 	 	 	3-7
		LQH (N) 4N		4.5	1812											
		LQG11N	Magnetically shielded	1.6 • 0.8	0603			 	1		  -  -  -	 	 	 	 	8-9
		LQG21N	multilayer	2.0 11.25	0805											10-11
	Tight inductance tolerance	LQS33N	Magnetically shielded	3.2	1214			i   	i ! !					i I I	; 	12-13
High-fre Range	equency	LQG10A	- Multilayer	1 <u>.</u> 0 <b>=</b> ·0.5	0402			-			 	 	 	 	 	14—16
		LQG11A	Wulliayei	1.6 • 0.8	0603							 		1		14-16
	Tight inductance tolerance	LQP10A	- Thin film	1.0	0402			1			 	1	1	1		17-20
		LQP11A		1.6	0603						 	 		1	1	17-20
		LQW1608A	Wound coil (air core)	1.6	0603	1		1	 		 	 	 	 	 	21-23
		LQN21A		2.0	0805						1	1		1		24-27
		LQN1A		3.2	1206			-			 	1			1	24-27
		LQN1H	Wound coil (ferrite core)	3.2	1206						 	 	1	1	1	28
Chokes		LQH1C		3.2	1206						 			1	 	
		LQH3C	Wound coil	3.2	1210									1		29-31
		LQH4C		3.2	1812			-							1	
		LQG21C		2.0	0805			1	1				1	1 1	 	32
		LQG21F	Magnetically shielded multilayer	2.0	0805			1	-					1		33-34
		LQG3216F		3.2	1206			1 1	 		 		 	 	 	35-36
		LQN6C	Wound coil	5.0	2220			1								39-41
		LQS33C	Magnetically shields	3.3	1212			 			 	1				37-38
		LQS66C	- Magnetically shielded	6.3	2525			1	!							39-41

Please refer to the usage conditions;

- Notice of Chip Coil -----P.42-P.45
- Dimensions of Taping P.46
- Information of Chip Coil -----P.51

#### ■PART NUMBERING

(Please specify the part number when ordering.)



#### 1 Chip Coil

#### 2Form Structure

Form.Structure
Wire wound with coating
Wire wound without coating
Wire wound with shielded core
Thin film
Multilayer
Horizontal wire wound

#### Size

•	0.20	
	Mark	Size
	1	3.2×1.6mm
	3	3.2×2.5mm
	4	4.5×3.2mm
	6	5.7×5.0mm
	10	1.0×0.5mm
	11	1.6×0.8mm
	21	2.0×1.25 (1.5) mm
	33	3.2×3.5mm, 3.3×3.3mm
	66	6.3×6.3mm
	1608	1.6×0.8mm
	3216	3.2×1.6mm

#### ◆Characteristic · Applications

Mark	Characteristic · Applications
Ν	General use
С	Choke coil
Α	Air coil
Н	High Q
F	For DC power supply line choke coil

#### 6 Inductance

Example : 330µH→331	33nH→33N
33µH→330	3.3nH→3N3
3.3µH→3R3	
0.33µH→R33	

#### 6 Inductance Tolerance

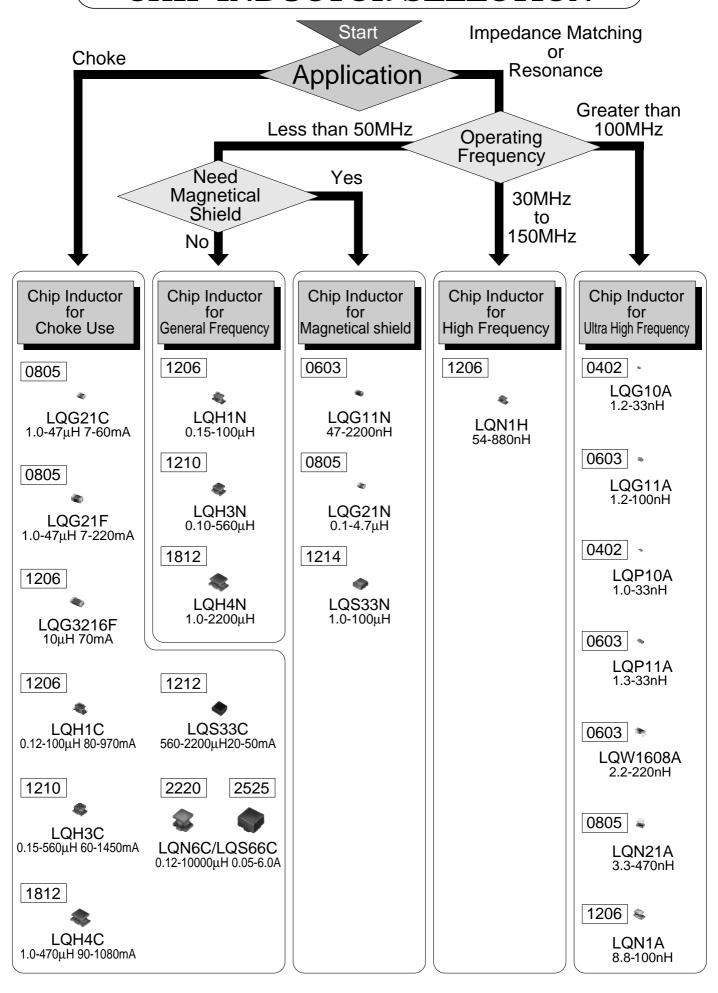
Mark	Tolerance
G	± 2%
J	± 5%
K	±10%
М	±20%
N	±30%
В	±0.1nH
С	±0.2nH
S	±0.3nH
D	±0.5nH

#### Additional Number

Packaging Code (LQG21N/21C/LQP10A/11A/ LQG10A/11A/LQW1608A)

	/
Mark	Packaging
T1	Taped (\phi180mm Reel)
T2	Taped (\$330mm Reel)
B1	Bulk package

# **CHIP INDUCTOR SELECTION**







# Standard Chip Coil **LQH1N/LQH3N/LQH(N)4N** Series

# Wire Wound Chip Coil with High Q Value at High Frequencies and Low DC Resistance

The chip coil LQH/LQN series consists of miniature chip inductors wound on a special ferrite core and are made possible by an automatic winding technique developed by Murata. These inductors have a high Q at high frequencies and low DC resistance, making them very well suited to enhancing the performance of electronic circuits in video, communications, and audio equipment.

#### **■**FEATURES

- 1. There are three different inductor types: the LQH1N,LQH3N and LQH(N)4N series. These three series cover a wide inductance range (from 0.1μH to 2.2mH).
- 2. The series has outstanding frequency characteristics and a high Q value at high frequencies.
- 3. The low DC resistance permits high current flow.
- 4. The series has excellent solder heat resistance. Both flow and reflow soldering methods can be employed.

#### • LQH1N


Miniature size (3.2×1.6×1.8mm) allows parallel mounting at 2.5mm pitch. The series is suitable for portable audio-visual equipment.

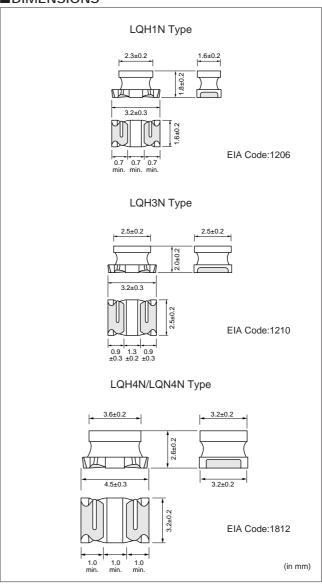
#### • LQH3N

A high Q value makes this series suitable for circuits up to 100MHz in frequency. The series is excellent for video equipment.

#### • LQH(N)4N

This series offers high inductance values and high current capacity. At  $10\mu H$ , up to 450mA designs are possible, resulting in excellent performance when the inductors are used as choke coils.





#### ■ SPECIFICATIONS

#### LQH1N

	Inductance			Q		DO De eletere e	Self-resonant	Allowable	Operating	
Part Number	Nominal Value(μH)	Tolerance (%)	Test Frequency	Nominal Value(min.)	Test Frequency	DC Resistance (Ω)	Frequency (MHz min.)	Current (mA)	Operating Temp. Range	
LQH1NR15K04	0.15			20		0.39±40%		250		
LQH1NR22K04	0.22			20		0.43±40%	250	240		
LQH1NR33K04	0.33					0.45±40%		230		
LQH1NR47K04	0.47				25MHz	0.83±40%	200	215		
LQH1NR56K04	0.56	±10		30		0.61±40%	180	200		
LQH1NR68K04	0.68					0.67±40%	160	190		
LQH1NR82K04	0.82					0.73±40%	120	185		
LQH1N1R0K04	1.0					0.49±30%	100	175		
LQH1N1R2K04	1.2				10MHz	0.9 ±30%	90	165	1	
LQH1N1R5K(J)04	1.5					1.0 ±30%	75	155		
LQH1N1R8K(J)04	1.8					1.6 ±30%	60	150	-25 to +85℃	
LQH1N2R2K(J)04	2.2					0.7 ±30%	50	140		
LQH1N2R7K(J)04	2.7					0.55±30%	43	135		
LQH1N3R3K(J)04	3.3		1MHz	35		0.61±30%	38	130		
LQH1N3R9K(J)04	3.9					1.5 ±30%	35	125		
LQH1N4R7K(J)04	4.7				8MHz	1.7 ±30%	31	120		
LQH1N5R6K(J)04	5.6		I IVII IZ		OIVII IZ	1.8 ±30%	28	115		
LQH1N6R8K(J)04	6.8					2.0 ±30%	25	110		
LQH1N8R2K(J)04	8.2				5MHz	2.2 ±30%	23	105		
LQH1N100K(J)04	10	±10				2.5 ±30%	20	100		
LQH1N120K(J)04	12	(±5)				2.7 ±30%	18	95		
LQH1N150K(J)04	15				JIVII IZ	3.0 ±30%	16	90		
LQH1N180K(J)04	18					3.4 ±30%	15			
LQH1N220K(J)04	22					3.1 ±30%	14	85		
LQH1N270K(J)04	27					3.4 ±30%	13			
LQH1N330K(J)04	33					3.8 ±30%	12	80		
LQH1N390K(J)04	39				7.2 ±30%	11	55			
LQH1N470K(J)04	47			40	2.5MHz	8.0 ±30%	10	JJ	]	
LQH1N560K(J)04	56					8.9 ±30%	9.0	50	1	
LQH1N680K(J)04	68					9.9 ±30%	8.5	30		
LQH1N820K(J)04	82					11 ±30%	7.5	45	1	
LQH1N101K(J)04	100					12 ±30%	7.0	40		

#### LQH3N

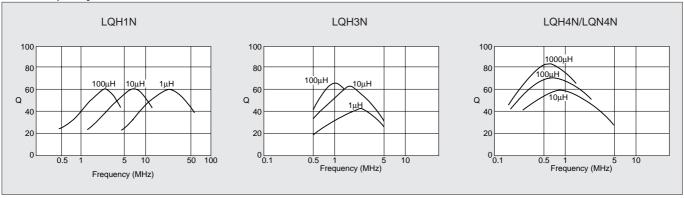
LQH3N		Inductance		Q			Self-resonant	Allowable	0
Part Number	Nominal Value(μΗ)	Tolerance (%)	Test Frequency	Nominal Value(min.)	Test Frequency	DC Resistance (Ωmax.)	Frequency (MHz min.)	Current (mA)	Operating Temp. Range
LQH3NR10M34	0.10			20		0.25	200	700	
LQH3NR18M34	0.18			20				650	
LQH3NR27M34	0.27			25				600	
LQH3NR39M34	0.39			25	25.2MHz			530	
LQH3NR56M34	0.56	±20					160	550	
LQH3NR68M34	0.68			30				470	
LQH3NR82M34	0.82						120	450	
LQH3N1R0M34	1.0					0.5	100	445	
LQH3N1R2M34	1.2						100	425	
LQH3N1R5K34	1.5					0.0	75	400	
LQH3N1R8K34	1.8					0.7	60	390	
LQH3N2R2K34	2.2					0.8	50	370	
LQH3N2R7K34	2.7			20		0.9	43	320	
LQH3N3R3K34	3.3	±10				1.0	38	300	
LQH3N3R9K34	3.9					1.1	35	290	
LQH3N4R7K34	4.7			35		1.2	31	270	−25 to +85℃
LQH3N5R6K34	5.6					1.3	28	250	
LQH3N6R8K34	6.8					1.5	25	240	
LQH3N8R2K34	8.2		1MHz		- 1MHz	1.6	23	225	
LQH3N100K(J)34	10		1101112			1.8	20	190	
LQH3N120K(J)34	12					2.0	18	180	
LQH3N150K(J)34	15					2.2	16	170	
LQH3N180K(J)34	18					2.5	15	165	
LQH3N220K(J)34	22					2.8	14	150	
LQH3N270K(J)34	27					3.1	13	125	
LQH3N330K(J)34	33					3.5	12	115	
LQH3N390K(J)34	39					3.9	11	110	
LQH3N470K(J)34	47					4.3	11	100	
LQH3N560K(J)34	56					4.9	10	85	
LQH3N680K(J)34	68	±10				5.5	9.0	80	
LQH3N820K(J)34	82	(±5)				6.2	8.5	70	
LQH3N101K(J)34	100			40		7.0	8.0	80	
LQH3N121K(J)34	120					8.0	7.5	75	
LQH3N151K(J)34	150					9.3	7.0	70	
LQH3N181K(J)34	180					10.2	6.0		
LQH3N221K(J)34	220				796kHz	11.8	5.5	65	
LQH3N271K(J)34	270	]			7 JUNI IZ	12.5		UJ	
LQH3N331K(J)34	330	]				13.0			_
LQH3N391K(J)34	390					22.0	5.0	50	
LQH3N471K(J)34	470		1kHz	50		25.0		45	
LQH3N561K(J)34	560		TRITZ			28.0		40	

#### LQH4N/LQN4N

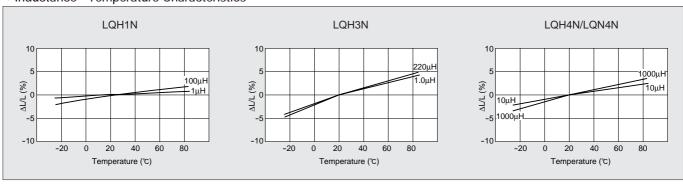
LQH4N/LQN4N		Inductance		(	2		Self-resonant	Allowable	
Part Number	Nominal Value(μΗ)	Tolerance (%)	Test Frequency	Nominal Value(min.)	Test Frequency	DC Resistance (Ωmax.)	Frequency (MHz min.)	Current (mA)	Operating Temp. Range
LQH4N1R0M04	1.0					0.20	120		
LQH4N1R2M04	1.2					0.20	100		
LQH4N1R5M04	1.5					0.30	85	500	
LQH4N1R8M04	1.8	100					75		
LQH4N2R2M04	2.2	±20		20			62		
LQH4N2R7M04	2.7					0.32	53		
LQH4N3R3M04	3.3					0.35	47		
LQH4N3R9M04	3.9					0.38	41		
LQH4N4R7K04	4.7		-			0.40	38		
LQH4N5R6K04	5.6	140				0.47	33		
LQH4N6R8K04	6.8	±10		30		0.50	31		
LQH4N8R2K04	8.2				48411-	0.50	27	450	
LQH4N100K(J)04	10				1MHz	0.56	23	400	
LQH4N120K(J)04	12			35		0.62	21	380	
LQH4N150K(J)04	15					0.73	19	360	
LQH4N180K(J)04	18		1MHz			0.82	17	340	
LQH4N220K(J)04	22					0.94	15	320	
LQH4N270K(J)04	27					1.1	14	300	
LQH4N330K(J)04	33					1.2	12	270	to
LQH4N390K(J)04	39					1.4	11	240	+85℃
LQH4N470K(J)04	47					1.5	10	220	
LQH4N560K(J)04	56					1.7	9.3	200	
LQH4N680K(J)04	68					1.9	8.4	180	
LQH4N820K(J)04	82					2.2	7.5	170	
LQH4N101K(J)04	100					2.5	6.8	160	
LQH4N121K(J)04	120					3.0	6.2	150	
LQH4N151K(J)04	150	±10 (±5)				3.7	5.5	130	
LQH4N181K(J)04	180	(±3)				4.5	5.0	120	
LQH4N221K(J)04	220					5.4	4.5	110	
LQH4N271K(J)04	270				796kHz	6.8	4.0	100	
LQH4N331K(J)04	330					8.2	3.6	95	
LQH4N391K(J)04	390					9.7	3.3	90	
LQH4N471K(J)04	470			40		11.8	3.0	80	
LQH4N561K(J)04	560					14.5	2.7	70	
LQH4N681K(J)04	680					17.0	2.5	65	
LQH4N821K(J)04	820					20.5	2.2	60	
LQH4N102K(J)04	1000		1kHz			25.0	2.0	50	
LQH4N122K(J)04	1200					30.0	1.8	45	
LQH4N152K(J)04	1500				252kHz	37.0	1.6	40	
LQN4N182K(J)04	1800					45.0	1.5	35	
LQN4N222K(J)04	2200					50.0	1.3	30	

#### ■TYPICAL ELECTRICAL CHARACTERISTICS

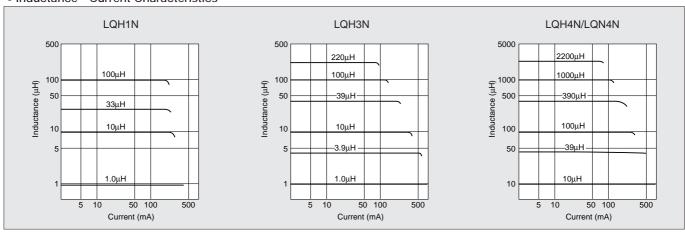
#### • Q - Frequency Characteristics



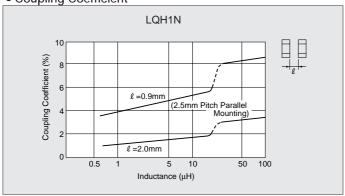
#### • Inductance - Temperature Characteristics



#### • Inductance - Current Characteristics



#### Coupling Coefficient







### Multilayer Chip Inductor LQG11N Series

# Magnetically Shielded Multilayer Chip Coil Excellent for High Density Mounting

The LQG11N series, of magnetically shielded chip coil was developed by using original multilayer process technology and magnetic materials.

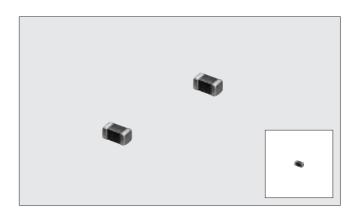
Compact size is suitable for high density mounting. Shielded construction is not affected by interference from peripheral components.

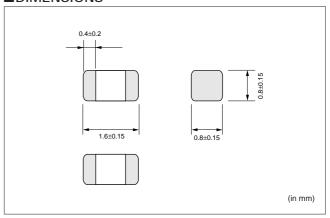
#### **■**FEATURES

- Magnetically shielded structure provides excellent characteristics in cross talk and magnetic coupling.
- 2. Compact size (1.6×0.8mm) and light weight.
- The external electrodes with nickel barrier structure provide excellent solder heat resistance. Both flow and reflow soldering can be applicable.

#### **■**APPLICATIONS

 Resonance circuit, traps, filter circuits and RF choke in telecommunication equipments, cordless phones, radio equipments.



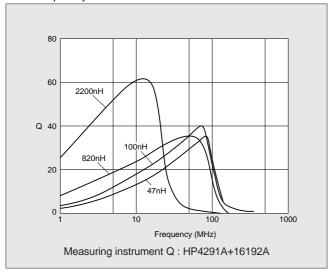


#### **■**SPECIFICATIONS

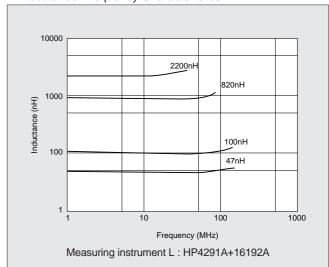
	Induc	tance	(	2	DC	Self-resonant	Allowable	Operating																					
Part Number	Nominal Value (nH)	Tolerance (%)	Nominal Value(min.)	Test Frequency (MHz)	Resistance $(\Omega \text{ max.})$	Frequency (MHz min.)	Current (mA)	Temp. Range																					
LQG11N47NM00	47					260																							
LQG11N68NM00	68	±20	10	50	0.30	250																							
LQG11N82NM00	82					245																							
LQG11NR10K00	100				0.50	240																							
LQG11NR12K00	120				0.50	205	50	-25 to +85°C																					
LQG11NR15K00	150				0.60	180																							
LQG11NR18K00	180			25		165																							
LQG11NR22K00	220				0.80	150																							
LQG11NR27K00	270		15		0.80	136																							
LQG11NR33K00	330		15		0.85	125																							
LQG11NR39K00	390					1.00	110		23 10 103 0																				
LQG11NR47K00	470	±10			1.35	105	0.5																						
LQG11NR56K00	560				1.55	95	35																						
LQG11NR68K00	680				1.70	90																							
LQG11NR82K00	820				2.10	85																							
LQG11N1R0K00	1000				0.60	75																							
LQG11N1R2K00	1200				0.00	65	0.5																						
LQG11N1R5K00	1500		35	10	0.80	60	25																						
LQG11N1R8K00	1800																						-			0.95	55		
LQG11N2R2K00	2200				1.15	50	15																						

#### ■TYPICAL ELECTRICAL CHARACTERISTICS

#### • Q-Frequency Characteristics



#### • Inductance-Frequency Characteristics







# Multilayer Chip Coil LQG21N Series

# **Magnetically Shielded Multilayer Chip Coil** Low Drift Excellent for High Density Mounting

The LQG21N series consists of magnetically shielded chip coils developed using original Murata multilayer process technology and magnetic materials.

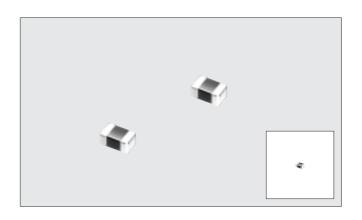
The coils occupy one quarter the volume of conventional chip coils and feature high reliability.

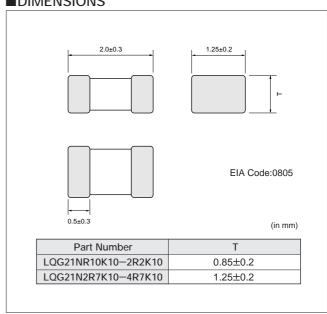
#### **■**FEATURES

- 1. Magnetically shielded structure provides excellent crosstalk characteristics.
- 2. Compact (2.0×1.25mm) and lightweight.
- 3. Low inductance drift resulting from soldering, environmental tests, etc.
- 4. Outstanding solder heat resistance. Either flow or reflow soldering can be used.

#### **■**APPLICATIONS

- Hard-disk drives
- Audio-Visual equipment
- Telecommunications equipment



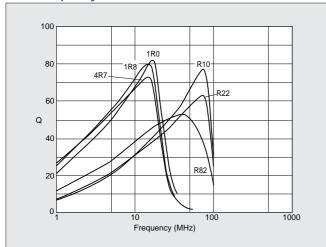


#### **■**SPECIFICATIONS

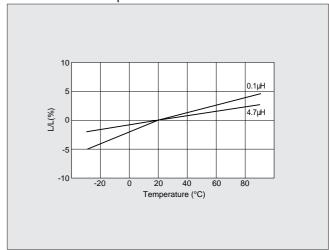
		Inductance	!	Q		DC Desistance	Self-resonant	Allowable	Omanatina		
Part Number	Nominal Value(μΗ)	Tolerance (%)	Test Frequency	Nominal Value(min.)	Test Frequency	DC Resistance (Ω max.)	Frequency (MHz min.)	Current (mA)	Operating Temp. Range		
LQG21NR10K10	0.10					0.26	340				
LQG21NR12K10	0.12					0.29	310	250			
LQG21NR15K10	0.15				20 25MHz	0.32	270				
LQG21NR18K10	0.18			20		0.35	250				
LQG21NR22K10	0.22					0.38	220				
LQG21NR27K10	0.27		25MHz			0.42	200				
LQG21NR33K10	0.33			25				0.48	180		
LQG21NR39K10	0.39					0.53	165	200	-40 to +85℃		
LQG21NR47K10	0.47					0.57	150	200			
LQG21NR56K10	0.56					0.63	140	150			
LQG21NR68K10	0.68	±10				0.72	125				
LQG21NR82K10	0.82					0.81	115				
LQG21N1R0K10	1.0					0.40	107				
LQG21N1R2K10	1.2					0.47	97	50			
LQG21N1R5K10	1.5					0.50	87	30			
LQG21N1R8K10	1.8					0.57	80				
LQG21N2R2K10	2.2		10MHz	45	10MHz	0.63	71				
LQG21N2R7K10	2.7					0.69	66				
LQG21N3R3K10	3.3					0.80	59	30			
LQG21N3R9K10	3.9					0.89	53				
LQG21N4R7K10	4.7					1.00	47				

#### ■TYPICAL ELECTRICAL CHARACTERISTICS

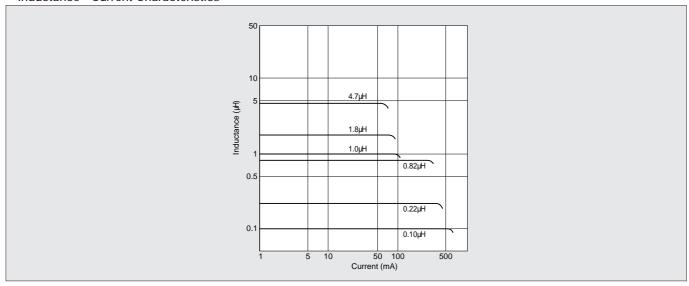
#### • Q - Frequency Characteristics



#### • Inductance - Temperature Characteristics



#### • Inductance - Current Characteristics







Small Tolerance Chip Coil **LQS33N** Series for Oscillation Circuits


# High Q, Magnetically Shielded Chip Coil with Tight Inductance Tolerance ( $\pm 2\%$ ), Perfect in Oscillation Circuits

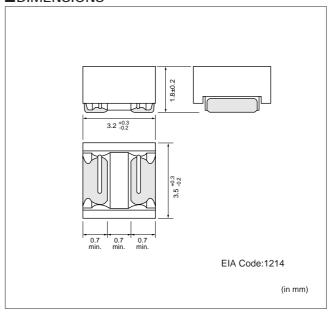
The LQS33N series consists of closed, magnetically shielded chip inductors wound on ferrite bobbins developed by Murata.

Their high Q value virtually eliminates interference with nearby circuits. This, combined with their tight inductance tolerance, makes these chip inductors excellent in resonant circuits.

#### **■**FEATURES

- 1. The coil's outstanding stability yields a reduction in inductor tolerance to within ±2%.
- 2. Its high Q (typically greater than 80) is present at all inductance values and is the basis of this chip coil's outstanding low loss circuit characteristics.
- The ferrite core shielding structure both eliminates external interference and facilitates high mounting density.
- Small inductance variation with respect to temperature change makes these coils applicable in traps or LC filters for stable frequency characteristics.
- 5. This series is thin and compact, with a thickness of merely 1.8mm.



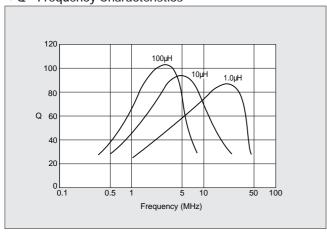


#### **■**SPECIFICATIONS

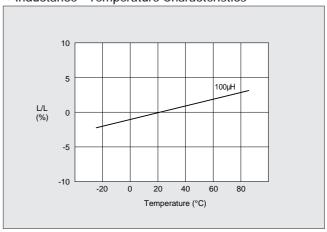
		Inductance	)		Q			Self-resonant	Allowable	Operating
Part Number	Nominal Value(µH)	Tolerance (%)	Test Frequency	Peak Value (Typ.)	Min. Value	Test Frequency	Resistance $(\Omega)$	Frequency (MHz min.)	Current (mA)	Temp. Range
LQS33N1R0G(J)04	1.0						0.19±30%	120		
LQS33N1R2G(J)04	1.2			85			0.22±30%	100	70	
LQS33N1R5G(J)04	1.5			00			0.26±30%	80	70	
LQS33N1R8G(J)04	1.8						0.28±30%	70		
LQS33N2R2G(J)04	2.2						0.33±30%	60		
LQS33N2R7G(J)04	2.7						0.39±30%	55	50	
LQS33N3R3G(J)04	3.3		7.96		60	7.96	0.43±30%	50	30	
LQS33N3R9G(J)04	3.9		MHz			MHz	0.45±30%	45		
LQS33N4R7G(J)04	4.7						0.52±30%	40		
LQS33N5R6G(J)04	5.6						0.56±30%	37	30	
LQS33N6R8G(J)04	6.8			90			0.62±30%	35	30	
LQS33N8R2G(J)04	8.2	±2					0.69±30%	32		-25
LQS33N100G(J)04	10	(±5)					0.94±30%	30		to
LQS33N120G(J)04	12						1.1 ±30%	27	15	+85℃
LQS33N150G(J)04	15				70		1.2 ±30%	25	15	
LQS33N180G(J)04	18				70		1.3 ±30%	23		
LQS33N220G(J)04	22						1.5 ±30%	20		
LQS33N270G(J)04	27		2.52			2.52	1.7 ±30%	18		
LQS33N330G(J)04	33		2.52 MHz	95		MHz	2.4 ±30%	16		
LQS33N390G(J)04	39			95			2.6 ±30%	15		
LQS33N470G(J)04	47						3.0 ±30%	14	10	
LQS33N560G(J)04	56				80		3.3 ±30%	13		
LQS33N680G(J)04	68			100			5.3 ±30%	12		
LQS33N820G(J)04	82			100			5.8 ±30%	11		
LQS33N101G(J)04	100						6.6 ±30%	10		

#### ■TYPICAL ELECTRICAL CHARACTERISTICS

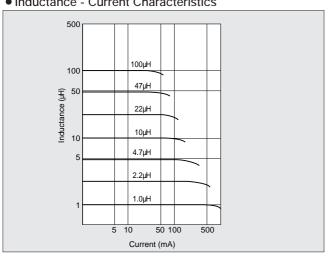
#### • Q - Frequency Characteristics



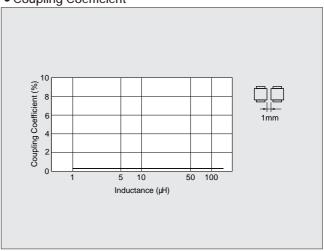
#### • Inductance - Temperature Characteristics



#### • Inductance - Current Characteristics



#### Coupling Coefficient







Multilayer Chip Inductor LQG10A/11A Series for High Frequency

# High-Q, Stable Inductance in High Frequency Range Small Size Multilayer Chip Inductor for High Frequency Range

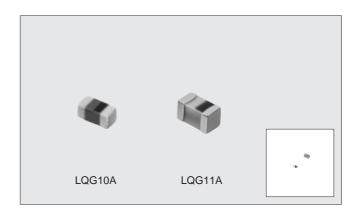
The LQG10A/11A series are chip inductors specifically designed for high frequency applications. The LQG10A/11A series is designed to realize stable characteristics in high frequency range applying integrated multilayer process. The integrated multilayer process enables a wide range of inductance values with tight tolerance.

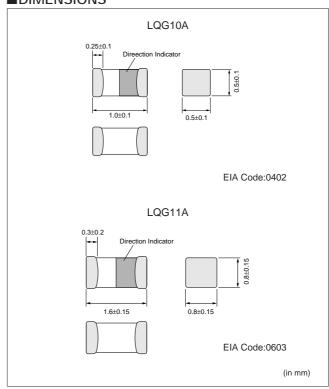
#### **FEATURES**

- High-Q, stable inductance in high frequency is achieved by the unique low-capacitance structure. It is suitable for mobile communication equipment.
- The small size of LQG10A (1.0×0.5×0.5mm) is ideal for small mobile equipment.
- 3. The external electrodes with nickel barrier structure provide excellent solder heat resistance.

#### **■**APPLICATIONS

 High frequency circuit of telecommunication equipment such as CDMA, DECT, PHS, PCS, PCN, GSM and DCS.





#### **■**SPECIFICATIONS

### LQG10A

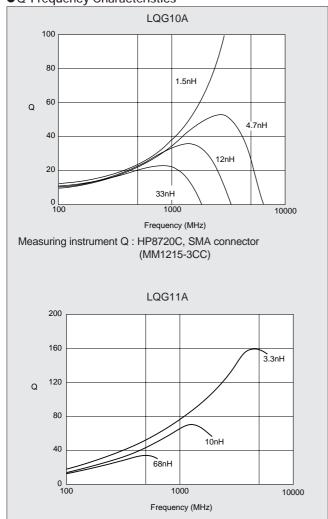
	ı	nductanc	е			Q			DC	Self-	Allowable	
Part Number	Nominal Value (nH)	Tolerance	Test Frequency (MHz)	Nominal Value (min.)	Test Frequency (MHz)	500MHz (typ.)	800MHz (typ.)	1GHz (typ.)	Resistance $(\Omega \text{ max.})$	resonant Frequency (MHz min)	Current (mA)	Operating Temp. Range
LQG10A1N2S00	1.2					25	35	38				
LQG10A1N5S00	1.5					25	33	30	0.10			
LQG10A1N8S00	1.8					24	31	34				
LQG10A2N2S00	2.2						30	33	0.15	6000		
LQG10A2N7S00	2.7	±0.3nH				22		32	0.17	0000		
LQG10A3N3S00	3.3					22	29	32	0.19			
LQG10A3N9S00	3.9								0.19			
LQG10A4N7S00	4.7						30	33	0.23			-40
LQG10A5N6S00	5.6		100	8	100	23	29		0.26	5300	200	to
LQG10A6N8J00	6.8		100	0	100		29	32	0.29	4200	200	+85°C
LQG10A8N2J00	8.2						31		0.33	3600		+65 C
LQG10A10NJ00	10						30	34	0.35	3200		
LQG10A12NJ00	12					24	31		0.41	2800		
LQG10A15NJ00	15	±5%				24	30	33	0.46	2300		
LQG10A18NJ00	18						29	32	0.51	2100		
LQG10A22NJ00	22						28	31	0.58	1800		
LQG10A27NJ00	27					23	27	27	0.67	1600		
LQG10A33NJ00	33					22	23	24	0.67	1500		

#### LQG11A

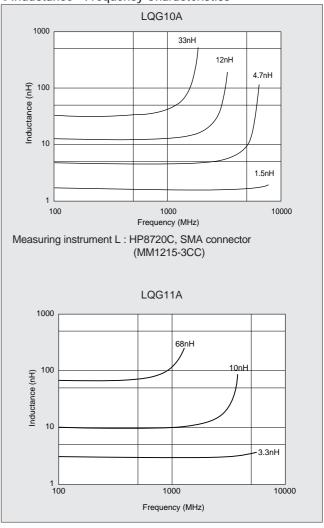
		Inductance		-	Q	DC	Self-	Allowable	Operating
Part Number	Nominal Value (nH)	Tolerance	Test Frequency (MHz)	Nominal Value (min.)	Test Frequency (MHz)	Resistance (Ω max.)	resonant Frequency (MHz min.)	Current (mA)	Temp. Range
LQG11A1N2S00	1.2								
LQG11A1N5S00	1.5					0.10			
LQG11A1N8S00	1.8					0.10			
LQG11A2N2S00	2.2						6000		
LQG11A2N7S00	2.7	±0.3nH					0000		
LQG11A3N3S00	3.3					0.15			
LQG11A3N9S00	3.9								
LQG11A4N7S00	4.7					0.20			
LQG11A5N6S00	5.6					0.20	5000		
LQG11A6N8J(K)00	6.8					0.25	3000		
LQG11A8N2J(K)00	8.2					0.23	4000		
LQG11A10NJ(K)00	10		100	12	100	0.30	3500	300	-40 to
LQG11A12NJ(K)00	12		100	12	100	0.35	3000	300	+85°C
LQG11A15NJ(K)00	15					0.40	2800		
LQG11A18NJ(K)00	18					0.45	2600		
LQG11A22NJ(K)00	22	±5%				0.50	2300		
LQG11A27NJ(K)00	27	(±10%)				0.55	2000		
LQG11A33NJ(K)00	33					0.60	1700		
LQG11A39NJ(K)00	39					0.65	1500		
LQG11A47NJ(K)00	47					0.70	1200		
LQG11A56NJ(K)00	56					0.75	1100		
LQG11A68NJ(K)00	68					0.80	1000		
LQG11A82NJ(K)00	82					0.85	900		
LQG11AR10J(K)00	100					0.90	800		

#### ■TYPICAL ELECTRICAL CHARACTERISTICS

Q-Frequency Characteristics











### Thin Film Chip Coil LQP10A/LQP11A Series for High Frequency

# Tight Inductance Tolerance Chip Coil for High Frequency Application Small Size and Tight Inductance Tolerance ( $\pm 0.2$ nH or $\pm 2\%$ )

The LQP10A/LQP11A series consists of chip coils with a tight inductance tolerance ( $\pm 0.2$ nH or  $\pm 2\%$ ) achieved even in low inductance region.

#### **■**FEATURES

- 1. Tight inductance tolerance (±0.2nH, ±2%) realized by thin-film technology enables assemble with no tuning.
- High self resonant frequency due to low stray capacitance and close inductance distribution provide stable inductance in high frequency circuit such as telecommunication equipment.
- 3. The external electrodes with nickel barrier structure provide excellent solder heat resistance.

#### LQP10A


Ultra-Small size 0402 inductor which is low, and lightest weight (half of multilayer type) in the world enables to miniaturize mobile telephone.

#### LQP11A

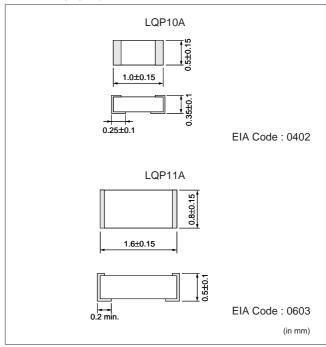
Small size of 0603 (LQP11A) is suitable for small hand held equipment, especially for card size equipment.

#### **■**APPLICATIONS

- High frequency circuit of telecommunication equipment, such as DECT, PHS, PCS, PCN, GSM, DCS and CDMA.
- Impedance Matching—Power-AMP Module (PA), SAW filter
- Resonance circuits—VCO



The appearance of coil pattern depends on the part number.



Use plastic tweezers when treating with tweezers.

#### ■ SPECIFICATIONS

#### LQG10A

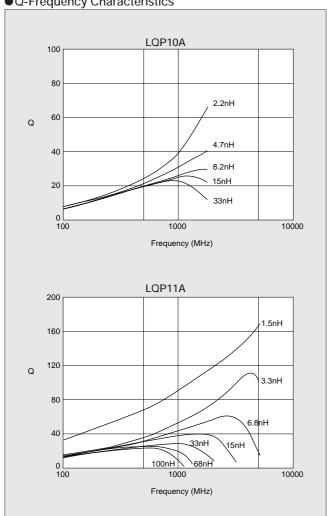
LUGTUA		Inductance	!		Q		DC	Self-resonant	Allowable	
Part Number	Nominal Value (nH)	Tolerance	Test Frequency (MHz)	Typical @1GHz	Min. Value	Test Frequency (MHz)	Resistance (Ω max.)	Frequency (MHz min)	Current (mA)	Operating Temp. Range
LQP10A1N0B(C)00	1.0								400	
LQP10A1N1B(C)00	1.1			50			0.1		390	
LQP10A1N2B(C)00	1.2								390	
LQP10A1N3B(C)00	1.3						0.2		280	
LQP10A1N5B(C)00	1.5			45			0.2		200	
LQP10A1N6B(C)00	1.6						0.3		220	
LQP10A1N8B(C)00	1.8						0.2		280	
LQP10A2N0B(C)00	2.0			40						
LQP10A2N2B(C)00	2.2						0.3		220	
LQP10A2N4B(C)00	2.4			35			0.3		220	
LQP10A2N7B(C)00	2.7			33				6000		
LQP10A3N0B(C)00	3.0	±0.1nH		30			0.4		190	
LQP10A3N3B(C)00	3.3	(±0.2nH)		30			0.4		190	
LQP10A3N6B(C)00	3.6			28			0.5		170	
LQP10A3N9B(C)00	3.9			20			0.5		170	-40
LQP10A4N3B(C)00	4.3		500	29	13	500	0.6		160	to
LQP10A4N7B(C)00	4.7			29			0.6		100	+85℃
LQP10A5N1B(C)00	5.1						0.7		140	
LQP10A5N6B(C)00	5.6						0.7		140	
LQP10A6N2B(C)00	6.2			26			0.9		130	
LQP10A6N8B(C)00	6.8			20			0.9		130	
LQP10A7N5B(C)00	7.5						1.1	5500	110	
LQP10A8N2B(C)00	8.2						1.1	5500	110	
LQP10A9N1B(C)00	9.1						1.3	4500	100	
LQP10A10NG(J)00	10			25			1.3	4500	100	
LQP10A12NG(J)00	12			25			1.6	3700	00	
LQP10A15NG(J)00	15	1.00/					1.8	3300	90	
LQP10A18NG(J)00	18	±2% (±5%)		22			2.0	3100	80	
LQP10A22NG(J)00	22	(±3/0)					2.6	2800	70	
LQP10A27NG(J)00	27	]		21			3.1	2500	70	
LQP10A33NG(J)00	33	]					3.8	2100	60	

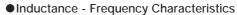
#### LQG11A

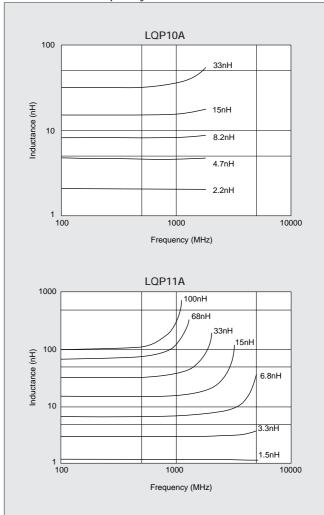
		Inductance	<b>:</b>		Q		DC	Self-resonant	Allowable	
Part Number	Nominal Value (nH)	Tolerance	Test Frequency (MHz)	Peak Value (Typ.)	Min. Value	Test Frequency (MHz)	Resistance (Ω max.)	Frequency (MHz min)	Current (mA)	Operating Temp. Range
LQP11A1N3C00	1.3			160			0.3		300	
LQP11A1N5C00	1.5			140			0.5		300	
LQP11A1N8C00	1.8			120				6000		
LQP11A2N2C00	2.2			100			0.4	6000	250	
LQP11A2N7C00	2.7			90			0.4		250	
LQP11A3N3C00	3.3	±0.2nH		85						
LQP11A3N9C00	3.9			80			0.5	5900		
LQP11A4N7C00	4.7			75			0.5	5200	200	
LQP11A5N6C00	5.6			65			0.6	4700	200	
LQP11A6N8C00	6.8			63		500	0.7	4300		
LQP11A8N2C00	8.2			57			0.8	3600		_40
LQP11A10NG00	10		500	55	17		4.0	3400	450	to
LQP11A12NG00	12		500	50	17		1.0	3000	150	+85°C
LQP11A15NG00	15			43			1.3	2700		T05 C
LQP11A18NG00	18			39			1.5	2300		
LQP11A22NG00	22			38			1.9	2100		
LQP11A27NG00	27			32			2.4	1900	400	
LQP11A33NG00	33	±2%		30			2.8	1700	100	
LQP11A39NG00	39			28			2.8	1400		
LQP11A47NG00	47			26			2.2	1200		
LQP11A56NG00	56			28			3.4	1000		
LQP11A68NG00	68			07		300	3.5	900	50	
LQP11A82NG00	82			27			4.6	800	50	
LQP11AR10G00	100			25			6.1	700		

#### ■TYPICAL ELECTRICAL CHARACTERISTICS

Q-Frequency Characteristics











Wire Wound Chip Coil LQW1608A Series for High Frequency

# High-Q and Tight Inductance Tolerance ( $\pm 0.2$ nH or $\pm 2\%$ ) Ultra Small Wire Wound Air-core Chip Coil

The LQW1608A series which consists of air-core chip coil using a miniature alumina core.


The tight inductance tolerance ( $\pm 0.2$ nH,  $\pm 2$ %) is available due to Murata's original winding technology. The series has high Q value and high self resonant frequency in high frequency range. It is suitable for high frequency circuits which are used in telecommunication equipment.

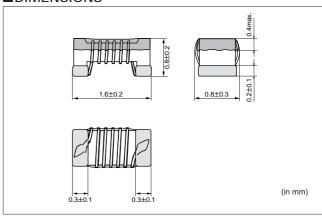
#### **■**FEATURES

- 1. Horizontal winding structure enables tight inductance tolerance (±0.2nH, ±2%). Stable circuit operation is possible.
- 2. Broad range of inductance (3.9nH to 220nH).
- 3. The subminiature dimensions (1.6×0.8mm) allow high density mounting.
- 4. The high self resonant frequency realizes high-Q value and stable inductance at high frequency.
- Low DC resistance design is ideal for low loss, high output and low power consumption.
- 4. Resin-coated surface enables excellent mounting.

#### **■**APPLICATIONS

- High frequency circuit in telecommunication equipment, such as DECT, PHS, PCS, PCN, GSM and CDMA.
- Impedance Matching—Power-AMP Module (PA), SAW filter
- Resonance circuits—VCO



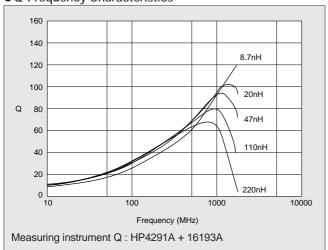


#### ■ SPECIFICATIONS

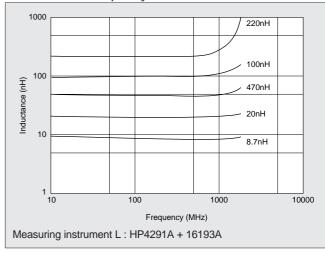
SPECIFICATIO		Inductance				Q			DC.	Self-	0 II a a la la	
Part Number	Nominal Value (nH)	Tolerance	Test Frequency (MHz)	Nominal Value (min.)	Test Frequency (MHz)	300 (MHz) Typical	800 (MHz) Typical	1.5 (GHz) Typical	DC Resistance $(\Omega \text{ max.})$	resonant Frequency (MHz min.)	Allowable Current (mA)	Operating Temp. Range
LQW1608A2N2D00	2.2	±0.5nH	(IVII IZ)	16	(1411.12)	Турісаі	80	110	0.049	,	700	
LQW1608A3N6D(C)00	3.6			25	-							
LQW1608A3N9D(C)00	3.9	±0.5nH			_							
LQW1608A4N3D(C)00	4.3	(±0.2nH)							0.059		850	
LQW1608A4N7D00	4.7	±0.5nH					75	95				
LQW1608A5N6D(C)00	5.6											
LQW1608A6N2D(C)00	6.2	±0.5nH										
LQW1608A6N8D(C)00	6.8	(±0.2nH)				45			0.082		750	
LQW1608A7N5D00	7.5											
LQW1608A8N2D00	8.2			35						6000		
LQW1608A8N7D00	8.7	±0.5nH										
LQW1608A9N1D00	9.1						80	400			050	
LQW1608A9N5D00	9.5							100	0.11		650	
LQW1608A10NJ(G)00	10											
LQW1608A11NJ(G)00	11				250							
LQW1608A12NJ(G)00	12					50	0.5					
LQW1608A13NJ(G)00	13					50	85		0.13		600	
LQW1608A15NJ(G)00	15											
LQW1608A16NJ(G)00	16									5500		
LQW1608A18NJ(G)00	18					55	90	105	0.16	5500	550	
LQW1608A20NJ(G)00	20									4900		
LQW1608A22NJ(G)00	22								0.17	4600	500	
LQW1608A24NJ(G)00	24			40				95	0.21	3800	500	-25
LQW1608A27NJ(G)00	27		100	40				95	0.21	3700	440	to
LQW1608A30NJ(G)00	30								0.23	3300	420	+85℃
LQW1608A33NJ(G)00	33							90	0.23	3200	420	
LQW1608A36NJ(G)00	36							30	0.26	2900	400	
LQW1608A39NJ(G)00	39						85		0.20	2800	400	
LQW1608A43NJ(G)00	43						0.5		0.29	2700	380	
LQW1608A47NJ(G)00	47	±5%				50			0.25	2600	300	
LQW1608A51NJ(G)00	51	(±2%)			200			75	0.33	2500	370	
LQW1608A56NJ(G)00	56			38	200			10	0.35	2400	360	
LQW1608A62NJ(G)00	62								0.51	2300	280	
LQW1608A68NJ(G)00	68								0.38	2200	340	
LQW1608A72NJ(G)00	72							60	0.56	2100	270	
LQW1608A75NJ(G)00	75						80		0.00	2050	2.0	
LQW1608A82NJ(G)00	82			34				55	0.60	2000	250	
LQW1608A91NJ(G)00	91								0.64	1900	230	
LQW1608AR10J(G)00	100				150				0.68	1800	220	
LQW1608AR11J(G)00	110						75	50	1.2	1350	200	
LQW1608AR12J(G)00	120								1.3	1600	180	
LQW1608AR13J(G)00	130			32		45			1.4	1450	170	
LQW1608AR15J(G)00	150					.	70		1.5	1400	160	
LQW1608AR16J(G)00	160						65		2.1	1350	150	
LQW1608AR18J(G)00	180							_	2.2	1300	140	
LQW1608AR20J(G)00	200			25	100		60		2.4	1250	120	
LQW1608AR22J(G)00	220								2.5	1200	. = 7	

#### ■TYPICAL ELECTRICAL CHARACTERISTICS

#### Q-Frequency Characteristics



#### • Inductance - Frequency Characteristics







Wire Wound Chip Coil LQN21A/LQN1A Series for High Frequency

# Small Winding-type Air-core Chip Coil with High Q value at High Frequencies and Low DC Resistance

The LQN21A/LQN1A series consists of air-core chip coil using a sub-miniature alumina core as a bobbin. The high Q value at high frequencies and high self-resonant frequencies make this coil perfect for use in the high frequency circuits of communications equipment.

#### **FEATURES**

- 1. LQN21A series covers inductance range from 3.3nH to
- 2. Their high self-resonant frequency characteristic yields a high Q value and highly stable inductance at high frequencies.
- 3. Low DC resistance design enables to handle higher allowable current.
- 4. The series has excellent solder heat resistance. Both flow and reflow soldering methods can be employed.

#### LON21Axxxx04

Inductance tolerance ±0.5nH (8.2nH max.), ±5% (10nH to 220nH) and  $\pm 10\%$  (270nH to 470nH) are realized. The sub miniature dimensions (2.0×1.5mm) allow high density mounting.

 LQN21A (Tight inductance tolerance) Tight inductance tolerance of  $\pm 2\%$  is available.

#### LQN21Axxxx44

LQN21Axxxx44 using thick wire (f0.12mm) has higher Q value than existing LQN21A series. Low DC resistance design enables to handle higher current. LQN21Axxxx44 covers inductance range from 2.7nH to 27nH.

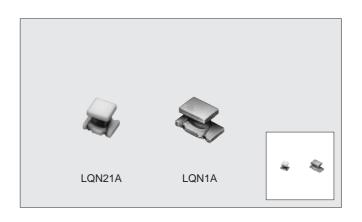
• LQN1A

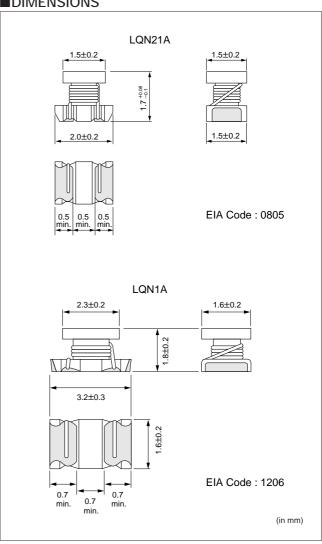
Miniature size (3.2×1.6×1.8mm) allows parallel mounting at 2.5mm pitch.

Inductance tolerance ±5% realized.

#### **■**APPLICATIONS

- High frequency circuit in telecommunication equipment, such as DECT, PHS, PCS, PCN, GSM and CDMA.
- Impedance Matching—Power-AMP Module (PA), SAW
- Resonance circuits—VCO





#### ■ SPECIFICATIONS

#### LQN21Axxxx04

		Inductance	)		Q	*1		*2		
Part Number	Nominal Value (nH)	Tolerance	Test Frequency (MHz)	Peak Value (Typ.)	Min. Value	Test Frequency (MHz)	DC Resistance (Ω max.)	Self-resonant Frequency (MHz min.)	Allowable Current (mA)	Operating Temp. Range
LQN21A3N3D04	3.3	±0.5nH			10		0.05	6000	910	
LQN21A6N8D(K)04	6.8	±0.5nH		70	20		0.11	5400	680	
LQN21A8N2D(K)04	8.2	(±10%)			20		0.12	3900	630	
LQN21A10NJ(K)04	10			80			0.03	3300	1320	
LQN21A12NJ(K)04	12			65			0.11	3200	680	
LQN21A15NJ(K)04	15			65	30	250	0.12	2700	630	
LQN21A18NJ(K)04	18						0.10	2600	690	
LQN21A22NJ(K)04	22			70			0.09	2100	720	
LQN21A27NJ(K)04	27						0.17	2300	540	
LQN21A33NJ(K)04	33			65			0.15	1900	570	
LQN21A39NJ(K)04	39	1.50/		80			0.09	1700	730	_25
LQN21A47NJ(K)04	47	±5%	100	65			0.23	1600	450	to
LQN21A56NJ(K)04	56	(±10%)		70	40	200	0.26	1500	430	+85℃
LQN21A68NJ(K)04	68			65			0.23	1200	460	1000
LQN21A82NJ(K)04	82			60			0.42	1100	320	
LQN21AR10J(K)04	100			70		150	0.38	900	350	
LQN21AR12J(K)04	120			50		150	0.40	750	320	
LQN21AR15J(K)04	150			45	30		0.47	350	390	
LQN21AR18J(K)04	180				0.5	400	0.71	700	250	
LQN21AR22J(K)04	220				35	100	0.70	500	240	
LQN21AR27K04	270			F0			2.00	550	190	
LQN21AR33K04	330	±100/	10	50	45	25.2	2.20	500	180	
LQN21AR39K04	390	±10%	10		15	25.2	2.50	400	170	
LQN21AR47K04	470						2.80	350	160	

#### LQN21A (Tight inductance tolerance)

		Inductance	<b>;</b>		Q	*1		*2		
Part Number	Nominal Value (nH)	Tolerance	Test Frequency (MHz)	Peak Value (Typ.)	Min. Value	Test Frequency (MHz)	DC Resistance (Ω max.)	Self-resonant Frequency (MHz min.)	Allowable Current (mA)	Operating Temp. Range
LQN21A33NG04	33			65		250	0.15	1900	570	
LQN21A39NG04	39			80		250	0.09	1700	730	
LQN21A47NG04	47			65	40		0.23	1600	450	
LQN21A56NG04	56			70	40	200	0.26	1500	430	
LQN21A68NG04	68			65			0.23	1200	460	-25
LQN21A82NG04	82	±2%	100	60			0.42	1100	320	to
LQN21AR10G04	100			55	35	150	0.55	900	270	+85℃
LQN21AR12G04	120			50	40	150	0.40	750	320	
LQN21AR15G04	150			55	30		0.68	350	260	
LQN21AR18G04	180			F0	35	100	0.71	700	250	
LQN21AR22G04	220			50	33	100	0.70	500	240	

<sup>\*1</sup> Measured with LCR meter YHP4191A, measuring tap 16193A. \*2 Measured with Network Analyzer HP8753C.

#### LQN21Axxxx44

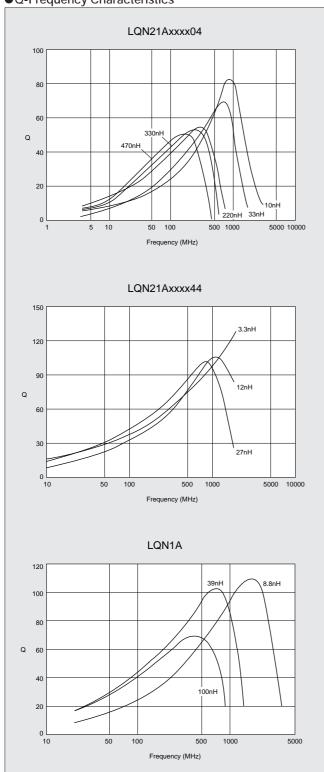
		nductance	9		C	2			Self-		
Part Number	Nominal Value (nH)	Tolerance	Test Frequency (MHz)	Nominal Value (min.)	Test Frequency (MHz)	800MHz (Typ.)	1.5GHz (Typ.)	DC Resistance (Ω max.)	reconant	Allowable Current (mA)	Operating Temp. Range
LQN21A2N7D44	2.7						120			1900	
LQN21A3N1D44	3.1			20		85	110		6000	1800	
LQN21A3N3D44	3.3	±0.5nH					110	0.02	8000	1700	
LQN21A5N6D44	5.6	±0.511H					115			1500	
LQN21A6N8D44	6.8			35		95	115		5400	1400	-25
LQN21A8N6D44	8.6		100	33	250		100	0.03	3900	1300	to
LQN21A10NJ44	10	±5%	100		250	85		0.03	3300	1320	+85°C
LQN21A12NK44	12					100	90	0.04	3200	1100	T05 C
LQN21A15NK44	15							0.04	3100	1000	
LQN21A18NK44	18.8	±10%		40		105	75	0.05	2600	1000	
LQN21A21NK44	21						65	0.05	2200	950	
LQN21A27NK44	27					95	45	0.06	1800	900	

#### LQN1A

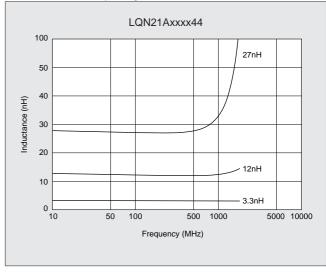
		Inductance	<b>)</b>		Q		DC	Self-resonant	Allowable	Operating
Part Number	Nominal Value (nH)	Tolerance (%)	Test Frequency	Peak Value (Typ.)	Min. Value	Test Frequency	Resistance (Ω)	Frequency (MHz min.)	Current (mA)	Operating Temp. Range
LQN1A8N8J(K)04	8.8				50		0.029±40%		750	
LQN1A15NJ(K)04	14.7						0.035±40%		680	
LQN1A17NJ(K)04	17						0.037±40%		650	
LQN1A23NJ(K)04	23			100			0.046±40%		590	
LQN1A27NJ(K)04	27						0.051±40%		560	—25
LQN1A33NJ(K)04	33	±5	100MHz			436MHz	0.057±40%	1000	530	-25 to
LQN1A39NJ(K)04	39	(±10)	TOOMINZ		60	430IVITZ	0.067±40%		490	+85°C
LQN1A47NJ(K)04	47			90			0.110±40%		380	T00 C
LQN1A56NJ(K)04	56			90			0.140±40%		330	
LQN1A64NJ(K)04	64			80			0.180±40%		290	
LQN1A84NJ(K)04	84			70			0.280±40%		240	
LQN1AR10J(K)04	100			70			0.300±40%	900	230	

#### ■TYPICAL ELECTRICAL CHARACTERISTICS

#### Q-Frequency Characteristics



#### Inductance-Frequency Characteristics







### High Q Chip Coil LQN1H for High Frequency

# Wire Wound Chip Coil with High Q from 30MHz to 150MHz and Stable Inductance

The LQN1H series consists of wire wound chip coils which use ferrite cores for high frequency application. Their high Q values from 30MHz to 150MHz and low DC resistance make them suitable in high-frequency resonator circuits.

#### **FEATURES**

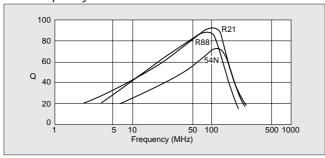
- Same dimensions as LQN1A/LQH1N/LQH1C series enables design flexibility.
- 2. Broad range of inductance 54 to 880nH.
- 3. High Q value and stable inductance at high frequency (30MHz to 150MHz).
- 4. Both flow and reflow soldering methods are applicable due to excellent solder heat resistance.
- 5. Miniature size (3.2×1.6×1.8mm) allows parallel mounting at 2.5mm pitch.


#### **■**APPLICATIONS

 Voltage controlled oscillators, traps, and filter circuits in mobile communication equipments, cordless phones, various radio equipment, FM radio turners, TV turners (VHF low), VIF circuits.

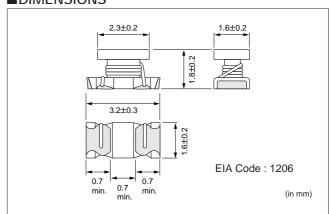
#### **■**TYPICAL ELECTRICAL CHARACTERISTICS

Q-Frequency Characteristics





#### **■**DIMENSIONS



#### **■**SPECIFICATIONS

		Inductance	)		Q		DC	Self-resonant	Allowable	Operating
Part Number	Nominal Value (nH)	Tolerance (%)	Test Frequency	Peak Value (Typ.)	Min. Value	Test Frequency	Resistance (Ω)	Frequency (MHz min.)	Current (mA)	Temp. Range
LQN1H54NK04	54	±10		65	50		0.035±30%	800	920	
LQN1H95NK04	95	±10		75			0.047±30%	650	790	
LQN1HR14K(J)04	145			80			0.061±30%	500	700	
LQN1HR21K(J)04	215						0.11 ±30%	430	520	
LQN1HR29K(J)04	290		1MHz			100MHz	0.17 ±30%	360	420	to
LQN1HR39K(J)04	390	±10	IIVITZ	0.5	60	TOUIVITZ	0.26 ±30%	300	330	+85°C
LQN1HR50K(J)04	500	(±5)		85			0.44 ±30%	270	260	T00 C
LQN1HR61K(J)04	610						0.48 ±30%	240	250	
LQN1HR75K(J)04	750						0.79 ±30%	220	190	
LQN1HR88K(J)04	880	1		90			0.86 ±30%	200	180	





Miniature Chip Coil LQH1C/LQH3C/LQH4C Series for Power Line Choke

# Miniature Chip Coil for Power Line Choke Has High Current Capacity, Low DC Resistance, Large Inductance

The LQH1C, LQH3C and LQH4C series consist of miniature chip coils with low DC resistance, high current capacity, and high impedance characteristics.

These features are made possible by the development of Murata's innovative automatic winding techniques. They are excellent for use as choke coils in DC power supply circuits.

#### **■**FEATURES

- The LQH1C, LQH3C and LQH4C series have an open magnetic structure. The series have a combined inductance range of 0.12μH to 560μH and are applicable in a wide variety of applications.
- The series exhibit low voltage drops and small variations in inductance with respect to temperature rise and DC current level. This makes them excellent for use as power supply line choke coils.
- 3. The series has excellent solder heat resistance. Both flow and reflow soldering methods can be employed.

#### • LQH1C

Miniature size (3.2 $\times$ 1.6 $\times$ 1.8mm) allows parallel mounting at 2.5mm pitch. Despite their small size, at 0.12 $\mu$ H these coils have a maximum current rating of 970mA.


#### LQH3C

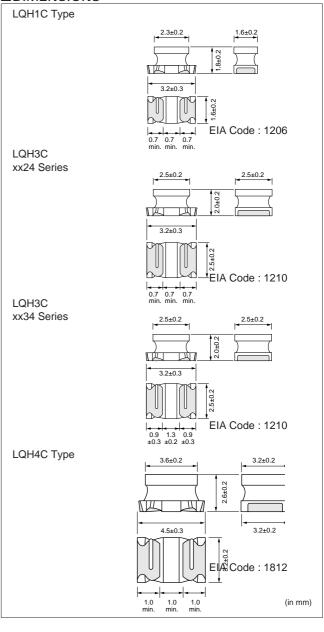
The low DC resistance means high current and high inductance.

For inductance ranging from  $0.15\mu H$  to  $10\mu H$ , LQH3C coils have very low DC resistance.

#### • LQH4C

The LQH4C has miniature size 4.5mm×3.2mm and realized low height 2.8mm max.





#### ■ SPECIFICATIONS

#### LQH1C

		Inductance		DC	Self-resonant F	requency (MHz)	Allowable	Operating
Part Number	Nominal Value (µH)	Tolerance (%)	Test Frequency	Resistance $(\Omega)$	Тур.	Min.	Current (mA)	Operating Temp. Range
LQH1CR12M04	0.12			0.08±40%	900	250	970	
LQH1CR22M04	0.22			0.10±40%	570	250	850	
LQH1CR47M04	0.47	±20		0.15±40%	310	180	700	
LQH1C1R0M04	1.0	±20		0.28±30%	190	100	510	-25
LQH1C2R2M04	2.2		1MHz	0.41±30%	110	50	430	to
LQH1C4R7M04	4.7		IIVIIIZ	0.65±30%	67	31	340	+85°C
LQH1C100K04	10			1.3 ±30%	42	20	230	T03 C
LQH1C220K04	22	±10		3.0 ±30%	26	14	160	
LQH1C470K04	47	±10		8.0 ±30%	18	10	100	
LQH1C101K04	100			12.0 ±30%	12	7	80	

#### LQH3C

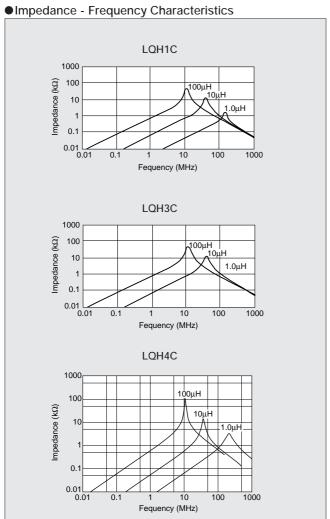
	Inductance			DC	Self-resonant Frequency (MHz)		Allowable	Omenations
Part Number	Nominal Value (µH)	Tolerance (%)	Test Frequency	Resistance $(\Omega)$	Тур.	Min.	Current (mA)	Operating Temp. Range
LQH3CR15M24*	0.15		1MHz	0.028±30%	680	400	1450	
LQH3CR27M24*	0.27			0.034±30%	490	250	1250	-25 to +85℃
LQH3CR47M24*	0.47	±20		0.042±30%	370	150	1100	
LQH3C1R0M24*	1.0	±20		0.060±30%	200	100	1000	
LQH3C2R2M24*	2.2			0.097±30%	120	64	790	
LQH3C4R7M24*	4.7			0.15 ±30%	77	43	650	
LQH3C100K24*	10	±10		0.30 ±30%	50	26	450	
LQH3C1R0M34	1.0	±20		0.09 ±30%	150	96	800	
LQH3C2R2M34	2.2			0.13 ±30%	100	64	600	
LQH3C4R7M34	4.7			0.20 ±30%	66	43	450	
LQH3C100K34	10			0.44 ±30%	40	26	300	
LQH3C220K34	22			0.71 ±30%	27	19	250	
LQH3C470K34	47	±10		1.3 ±30%	19	15	170	
LQH3C101K34	100			3.5 ±30%	13	10	100	
LQH3C221K34	220			8.4 ±30%	8.5	6.8	70	
LQH3C331K34	330			10.0 ±30%	7.0	5.6	60	
LQH3C391K34	390			17.0 ±30%	6.6	5.0		
LQH3C471K34	470			19.0 ±30%	6.2			
LQH3C561K34	560			22.0 ±30%	5.7			

<sup>\*</sup>Low DC Resistance type.

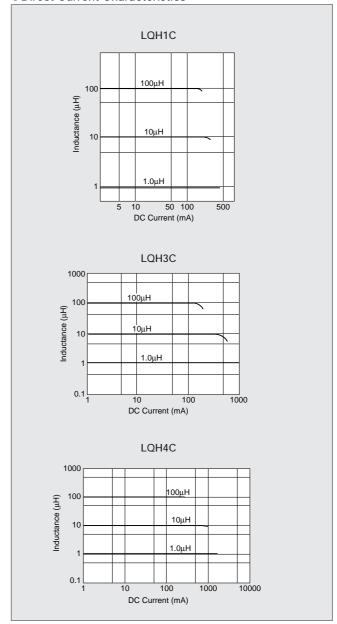
#### LQH4C

		Inductance		DC	Colf reconent	Allowable	On anotin n	
Part Number	Nominal Value (µH)	Tolerance (%)	Test Frequency	Resistance $(\Omega \text{ max.})$	Self-resonant Frequency (MHz)	Current (mA)	Operating Temp. Range	
LQH4C1R0M04	1.0			0.08	100	1080		
LQH4C1R5M04	1.5			0.09	85	1000		
LQH4C2R2M04	2.2	1.00		0.11	60	900		
LQH4C3R3M04	3.3	±20		0.13	47	800		
LQH4C4R7M04	4.7			0.15	35	750		
LQH4C6R8M04	6.8			0.20	30	720		
LQH4C100K04	10			0.24	23	650		
LQH4C150K04	15	±10	1MHz	0.32	20	570	-25	
LQH4C220K04	22			0.6	15	420	to	
LQH4C330K04	33			1.0	12	310	+85℃	
LQH4C470K04	47			1.1	10	280		
LQH4C680K04	68			1.7	8.4	220		
LQH4C101K04	100			2.2	6.8	190		
LQH4C151K04	150			3.5	5.5	130		
LQH4C221K04	220			4.0	4.5	110		
LQH4C331K04	330			6.8	3.6	100		
LQH4C471K04	470		1kHz	8.5	3.0	90		

#### ■TYPICAL ELECTRICAL CHARACTERISTICS











# Multilayer Chip Coil LQG21C Series

# Low DC Resistance Choke for Power Lines Has Magnetically Shielded Structure

The LQG21C series consists of magnetically shielded chip coil developed with original Murata multilayer process technology and incorporating magnetic materials. It has less than half the DC resistance of our conventional multilayer chip coils as well as high inductance.

#### **■**FEATURES

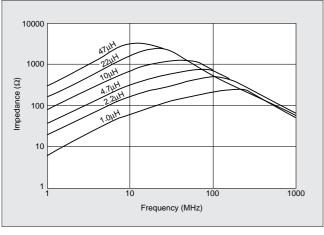
- 1. The inductors have very low DC resistance.
- 2. The series has an inductance range of 1.0μH to 47μH.
- Magnetically shielded structure provides excellent crosstalk characteristics.
- 4. Compact (2.0×1.25mm) and lightweight.
- 5. Outstanding solder heat resistance. Either flow or reflow soldering methods can be employed.


#### **■**APPLICATIONS

• Power lines (for choke use)

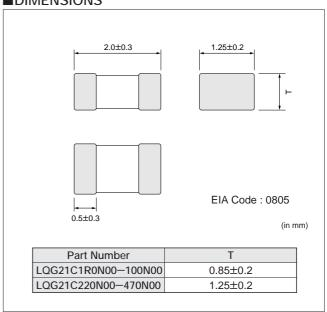
#### ■TYPICAL ELECTRICAL CHARACTERISTICS

• Impedance-Frequency Characteristics





#### **■**DIMENSIONS



#### **■**SPECIFICATIONS

	<b>2</b> 01								
	Part Number	Inductance			DC	Self-resonant Frequency (MHz)		Allowable	On anatina
		Nominal Value (µH)	Tolerance (%)	Test Frequency	Resistance (Ω max.)	Тур.	Min.	Current (mA)	Operating Temp. Range
	LQG21C1R0N00	1.0		1MHz	0.10	150	75	60	40 - to - +85℃
	LQG21C2R2N00	2.2			0.17	100	50	40	
	LQG21C4R7N00	4.7	+20		0.30	70	35	30	
	LQG21C100N00	10	±30		0.50	45	24	15	
	LQG21C220N00	22			0.65	20	16	13	T00 C
	LQG21C470N00	47			1.20	-	7.5	7	





### Multilayer Chip Coil LQG21F Series

# Magnetically Shielded Multilayer Chip Coil for Choke with Excellent Direct Current Characteristics

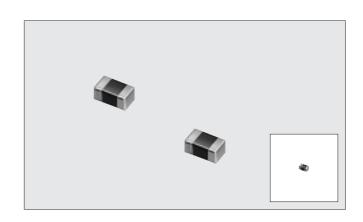
LQG21F series consists of magnetically shielded chip coils based on Murata's technologies of multilayer process and magnetic materials. Excellent direct current characteristics are realized by using magnetic materials which have excellent saturation characteristics. The inductance of LQG21F is four times as large as that of conventional items.

#### **■**FFATURES

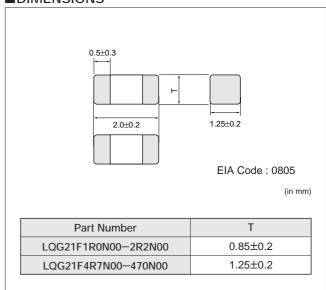
- LQG21F series is suitable for power line choke because of its excellent direct current characteristics. The series has larger rated current (60mA at 10µH) than conventional rated current.
- 2. Low DC resistance is realized.
- 3. The cross talk characteristics are excellent because of the use of magnetically shielded structure.
- 4. Small size (2.0×1.25mm) and light weight.
- The series has excellent solder heat resistance. Both flow and reflow soldering can be employed.

#### **■**APPLICATIONS

 Circuits for DC power line choke of telecommunication equipment such as DVC, digital camera, PDA, MD and DVD-RAM.



#### **■**DIMENSIONS

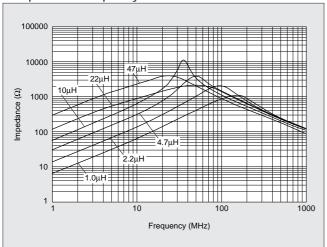


#### **■**SPECIFICATIONS

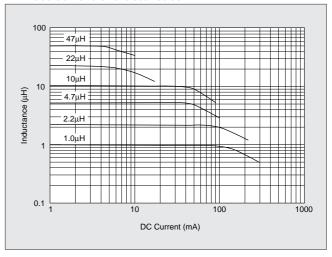
	Inductance			DC	Self-resonant	Allowable	Operating
Part Number	Nominal Value (µH)	Tolerance (%)	Test Frequency	Resistance $(\Omega \pm 30\%)$	Frequency (MHz Min.)	Current (mA)	Temp. Range
LQG21F1R0N00	1.0			0.20	105	220	
LQG21F2R2N00	2.2	±30 1MHz —	0.28	70	150		
LQG21F4R7N00	4.7		1MH-7	0.30	25	80	to +85°C
LQG21F100N00	10		TIVILIZ	0.50	15	60	
LQG21F220N00	22			0.35	15	13	1000
LQG21F470N00	47			0.60	7.5	7	

#### ■TYPICAL ELECTRICAL CHARACTERISTICS

• Impedance Frequency Characteristics



#### • Direct Current Characteristics







# Multilayer Chip Coil LQG3216F Series

# Magnetically Shielded Multilayer Thin Type Chip Coil with Excellent Direct Current Characteristics


LQG3216F series consists of magnetically shielded chip coils based on Murata's technologies of multilayer process and magnetic materials. Excellent direct current characteristics and low DC resistance are realized by using magnetic materials which have excellent saturation characteristics and high permeability.

#### **FEATURES**

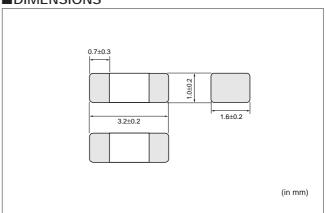
- 1. LQG3216F series is suitable for power line choke because of its excellent direct current characteristics and large rated current. (70mA at 10µH)
- 2. Low DC resistance is realized.
- 3. The cross talk characteristics are excellent because of magnetically shielded structure.
- 4. Low profile 1.0mm.
- 5. The series has excellent solder heat resistance. Both flow and reflow soldering can be employed.

#### **■**APPLICATIONS

 Circuits for DC power line choke of telecommunication equipments such as PDA, Note-PC, digital camera, PDA, DVC, MD and DVD-RAM.



#### **■**DIMENSIONS

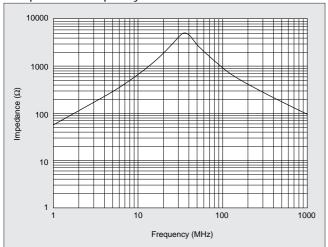


#### **■**SPECIFICATIONS

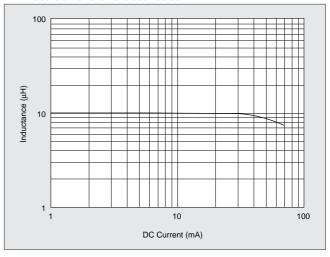
	Inductance			DC	Self-resonant	Allowable	Operating
Part Number	Nominal Value (µH)	Tolerance (%)	Test Frequency	Resistance (Ω max.)	Frequency (MHz Min.)	Current (mA)	Operating Temp. Range
LQG3216F100M00	10	±20	1MHz	0.50	20	70	-40 to +85℃

# ■TYPICAL ELECTRICAL CHARACTERISTICS

# • Impedance Frequency Characteristics



## • Direct Current Characteristics







Magnetically Shielded Choke Coil LQS33C Series


# Small Size, Low Profile and Magnetically Shielded Chip Coil for Choke **Excellent for EL Back Light Driver Circuit**

#### **■**FEATURES

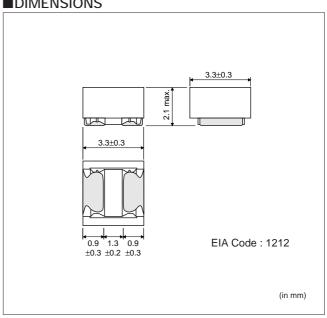
- 1. Low profile dimension (2.1mm max.) and small size of 1212 (3.3×3.3mm) is suitable for portable equipment.
- 2. The series have low DC Resistance.
- 3. LQS33C series have large inductance of 560µH to 2200µH.
- 4. Magnetically shielded structure prevents interference occurring between peripheral components.

#### **■**APPLICATIONS

• For EL back light driver circuit



#### **■**DIMENSIONS

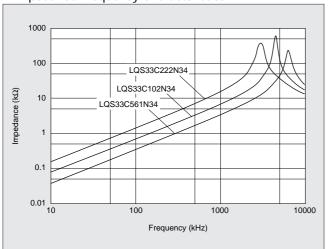


#### **■**SPECIFICATIONS

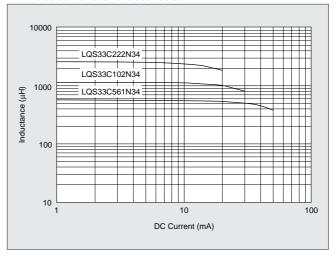
		Inductance		DC	Self-resonant	Allowable	Operating
Part Number	Nominal Value (µH)	Tolerance (%)	Test Frequency	Resistance $(\Omega \pm 30\%)$	Frequency (MHz Min.)	Current (mA)	Temp. Range
LQS33C561N34	560		100kHz	7.8	3.0	50	
LQS33C681N34	680		TOOKITZ	9.1	2.6	40	-25
LQS33C102N34	1000	±30		11	2.1	30	to
LQS33C152N34	1500		10kHz	23	1.7	25	+85℃
LQS33C222N34	2200			28	1.5	20	

# ■TYPICAL ELECTRICAL CHARACTERISTICS

• Impedance Frequency Characteristics



## • Direct Current Characteristics







# Large Current Choke Coil LQN6C/LQS66C Series

# Choke Coil for DC/DC Converters and DC Power Lines with Low DC Resistance, Large Current Capacity and Large Inductance

The LQN6C/LQS66C series are choke coils which have achieved low direct current resistance, large current capacity and large inductance by using high performance thick wire wrapping technology.

Because the LQS66C series has a shielded construction, it can be mounted in high density without interference occurring between peripheral components.


They are optimum for use as choke coils in DC/DC converters and DC power supply circuits.

#### **■**FEATURES

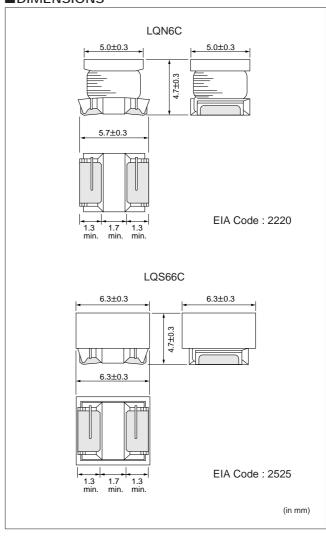
- Both the LQN6C series with its open magnetic path construction and the LQS66C series with its magnetic shielding construction allow application to a wide variety of uses.
- 2. The inductance range covers from  $0.12\mu H$  up to  $10000\mu H$  allowing minute compatibility with the E6 series at  $1\mu H$  to  $1000\mu H$ .
- Because the direct current resistance is small as well as the voltage drop and power consumption being small also, they are optimum for use as choke coils for DC power supply circuits.

#### **■**APPLICATIONS

- Camcorders, portable AV equipment, etc.
- DC/DC converters and DC power supplies.



#### **■**DIMENSIONS



# ■ SPECIFICATIONS

# LQN6C

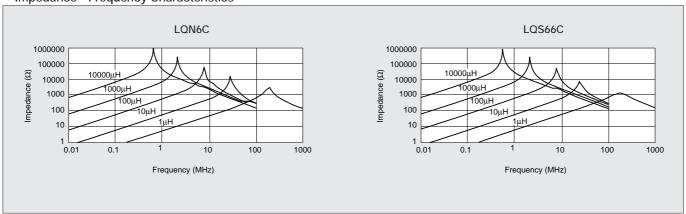
	Inductance		DC	Self-resonant	Allowable	Operating	
Part Number	Nominal Value (µH)	Tolerance (%)	Test Frequency	Resistance (Ω±40%)	Frequency (MHz min.)	Current (A)	Temp. Range
LQN6CR12M04	0.12			0.007	450	6.0	
LQN6CR27M04	0.27			0.010	300	5.3	
LQN6CR47M04	0.47			0.013	200	4.8	
LQN6C1R0M04	1.0			0.019	150	4.0	
LQN6C1R5M04	1.5			0.022	110	3.7	
LQN6C2R2M04	2.2			0.029	80	3.2	
LQN6C3R3M04	3.3			0.036	40	2.9	
LQN6C4R7M04	4.7		1MHz	0.041	30	2.7	
LQN6C6R8M04	6.8			0.074	25	2.0	
LQN6C100M04	10			0.093	20	1.7	
LQN6C150M04	15			0.15	17	1.4	
LQN6C220M04	22			0.19	15	1.2	-25
LQN6C330M04	33	±20		0.32	12	0.9	to
LQN6C470M04	47			0.40	10	0.8	+80℃
LQN6C680M04	68			0.67	7.6	0.64	
LQN6C101M04	100			0.86	6.5	0.56	
LQN6C151M04	150			1.9	5.0	0.42	
LQN6C221M04	220		100kHz	2.4	4.0	0.32	
LQN6C331M04	330		TOURHZ	4.4	3.1	0.27	
LQN6C471M04	470			5.4	2.4	0.24	
LQN6C681M04	680			8.1	1.9	0.19	
LQN6C102M04	1000			10.3	1.7	0.15	
LQN6C222M04	2200		10kHz	21.5	1.2	0.10	
LQN6C472M04	4700		IUKHZ	43.6	0.8	0.07	
LQN6C103M04	10000			100	0.5	0.05	

## LQS66C

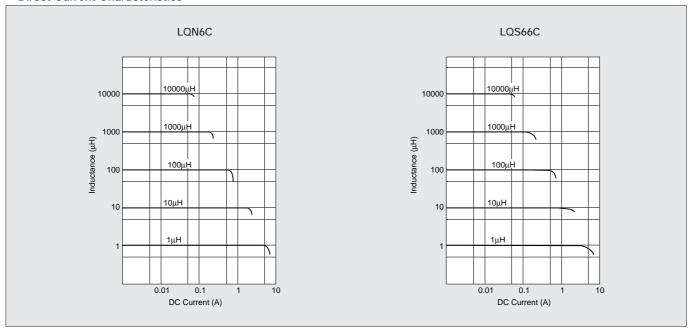
	Inductance			DC	Self-resonant	Allowable	Operating
Part Number	Nominal Value (µH)	Tolerance (%)	Test Frequency	Resistance $(\Omega \pm 40\%)$	Frequency (MHz min.)	Current (A)	Temp. Range
LQS66CR27M04	0.27			0.007	300	6.0	
LQS66CR68M04	0.68			0.010	180	5.3	
LQS66C1R0M04	1.0			0.013	150	4.7	
LQS66C1R5M04	1.5			0.016	110	3.8	
LQS66C2R2M04	2.2			0.019	80	3.3	
LQS66C3R3M04	3.3			0.022	40	2.6	
LQS66C4R7M04	4.7		1MHz	0.025	30	2.2	
LQS66C6R8M04	6.8		TIMHZ	0.029	25	1.8	
LQS66C100M04	10			0.036	20	1.6	
LQS66C150M04	15			0.069	17	1.3	
LQS66C220M04	22			0.087	15	1.1	
LQS66C330M04	33	±20		0.14	12	0.86	
LQS66C470M04	47	120		0.17	10	0.76	+80℃
LQS66C680M04	68			0.29	7.6	0.60	T00 C
LQS66C101M04	100			0.36	6.5	0.52	
LQS66C151M04	150			0.63	5.0	0.42	
LQS66C221M04	220		100kHz	0.79	4.0	0.35	
LQS66C331M04	330		TOURHZ	1.8	3.2	0.28	
LQS66C471M04	470			2.2	2.5	0.24	
LQS66C681M04	680			3.9	2.0	0.20	
LQS66C102M04	1000			4.9	1.7	0.16	
LQS66C222M04	2200		401.11-	9.4	1.2	0.10	
LQS66C472M04	4700		10kHz	19.5	0.8	0.07	
LQS66C103M04	10000			39.7	0.5	0.05	

# ■TYPICAL ELECTRICAL CHARACTERISTICS

# • Impedance - Frequency Characteristics

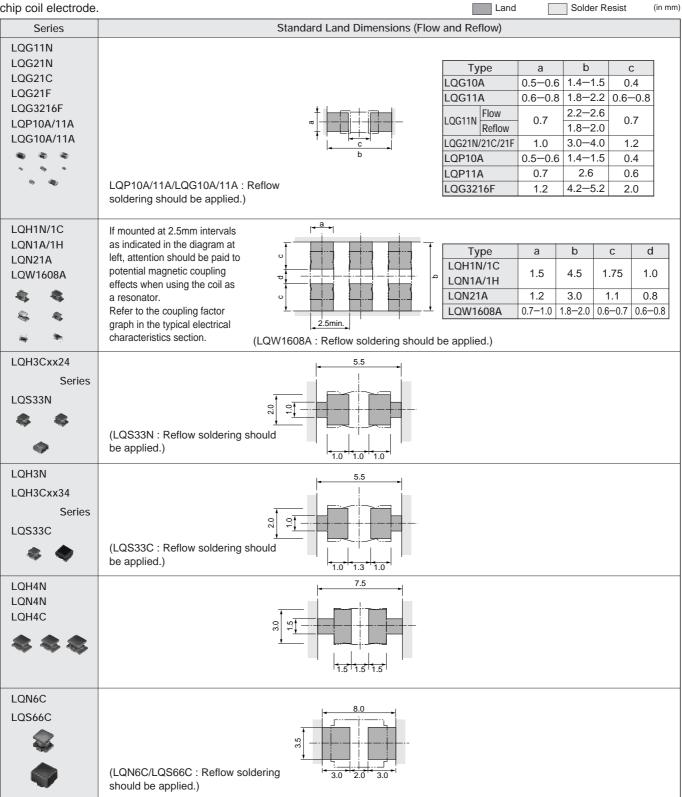


## • Direct Current Characteristics



#### 1. Standard Land Dimensions

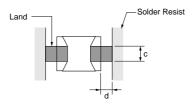
A high Q value is achieved when the PCB electrode land pattern is designed so that it does not project beyond the chip coil electrode.



## 2. Mounting Instructions

#### **1** Land Pattern Dimensions

Large lands reduce Q of the mounted chip. Also, large protruding land areas (bordered by lines having dimensions c and d shown below) cause floating and electrode cracks.

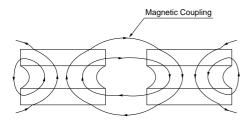


#### 2 Magnetic Coupling

Since some chip coils are constructed like an open magnetic circuit, narrow spacing between coils may cause magnetic coupling.

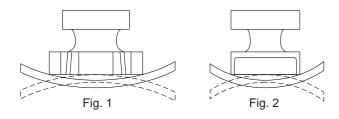
(Please refer to Page 54 for coil-to-coil spacing and coupling coefficient.)

The LQS and LQG series have a magnetically shielded structure. The structure makes their coupling coefficient smaller than that of conventional chip coils. In particular, the LQS33N series has a very small coupling coefficient.



#### **3PCB** Warping

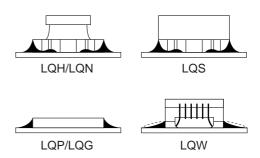
Arrange chip coils to minimize stress caused by PCB warping.



The arrangement shown in Fig. 2 is more effective in preventing stress than that shown in Fig. 1.

#### **4** Amount of Solder Paste

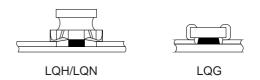
Excessive solder causes electrode corrosion, while insufficient solder causes low electrode bonding strength. Adjust the amount of solder paste so that solder is applied as shown below.



 Standard thickness of solder paste : 200 to 300μm (LQP10A : 100μm, LQG Series, LQP11A/LQW1608A : 100μm to 150μm)

#### **5** Amount of Adhesive

If too much adhesive is applied, then it may overflow into the land or termination areas and yield poor solderability. In contrast, if insufficient adhesive is applied, or if the adhesive is not sufficiently hardened, then the chip may become detached during flow soldering. Apply the adhesive in accordance with the following conditions.



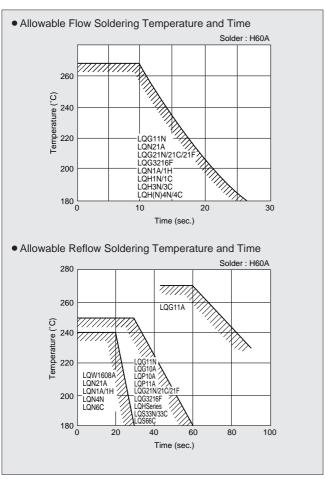
	Typical Application Amount (in mg)						
	MR-8153RA	NF-3000	UVS-50R-2				
LQG11N	0.05-0.06	0.06-0.07	0.06-0.07				
LQG21N/21C/21F	0.15-0.20	0.20-0.25	0.20-0.25				
LQG3216F	0.20-0.25	0.25-0.30	0.25-0.30				
LQN21A	0.16-0.18	0.21-0.23	0.21-0.23				
LQH1N/1C	0.18-0.20	0.20-0.25	0.20 0.25				
LQN1A/1H	0.16-0.20	0.20-0.25	0.20-0.25				
LQH3N/3C	0.20-0.23	0.27-0.35	0.27-0.35				
LQH(N)4N/4C	0.45-0.50	0.60-0.80	0.60-0.80				

#### 3. Standard Soldering Conditions

#### 1) Soldering Method

Chip coils can be flow or reflow soldered. (LQS33N, LQS66C and LQP11A should only be reflow soldered) Please contact Murata regarding other soldering methods. The volume of solder can cause minor fluctuations in inductance value. Therefore, carefully control the amount of solder when soldering the LQP10A/11A, LQG10A/11A and LQW1608A series.

②Soldering Temperature and Time Solder within the temperature and time combinations indicated by the slanted lines in the following graphs. If soldering is repeated, please note that the allowed time is the accumulated time.



#### 3 Solder and Flux

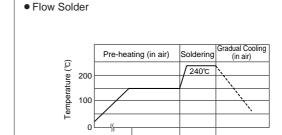
Solder : Use H60A, H63A, (JIS Z 3282) or equivalent.

Use solder paste equivalent to H60A for LQP10A/11A and LQG10A/11A.

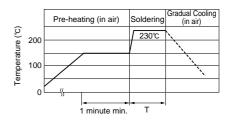
Flux: Use rosin-based flux, but not strongly acidic flux (with chlorine content exceeding 0.2wt%).

Do not use water - soluble flux.

#### **4** Standard Soldering Conditions



Reflow Solder



1 minute min. 3 sec. max

Series	Pre-heating (150°C)	Soldering Time (T)	Soldering Temp. (°C)
LQG21N/21C/21F			
LQG3216F			
LQH1N/1C			
LQN1A/1H			
LQW1608A		10 sec. max.	
LQN21A	60 sec. min.		230
LQH3N/3C			
LQH4N/LQN4N/LQH4C			
LQS33N/33C			
LQN6C/LQS66C			
LQG10A/11A/LQP10A/11A		20 sec. max.	

#### **5** Reworking with Soldering Iron

Preheating at 150°C for 1minute is required. Do not directly touch the ceramic element with the tip of the soldering iron. The reworking soldering conditions are as follows.

#### 4. Cleaning

The following conditions should be observed when cleaning chip coils.

- ①Cleaning Temperature: 60°C max. (40°C max. for CFC alternatives and alcohol cleaning agents)
- 2 Ultrasonic

Output: 20W/ & max. Duration: 5 minutes max. Frequency: 28 to 40kHz

Care should be taken not to cause resonance of the PCB and mounted products.

3 Cleaning Agent

The following cleaning agents have been tested on individual components. Evaluation in complete assembly should be done prior to production.

- a) CFC alternatives and alcohol cleaning agents
  - •Isopropyl alcohol (IPA)
  - •HCFC-225
- b) Aqueous cleaning agents
  - •Surface active agent (Clean Thru 750H)
  - •High grade alcohol (Pine Alpha ST-100S)
  - •Hydrocarbon (Techno Cleaner 335)
  - Alkaline saponifier (Aqua Cleaner 240-cleaner should be diluted to 20% using deionized water.)

LQS series: Aqueous agents should not be used because they may cause quality deterioration.

LQH series : Surface active agent and high grade alcohol can be used.

④ Ensure that flux residue is completely removed. Component should be thoroughly dried after aqueous agents have been removed with deionized water. For additional cleaning methods, please contact Murata.

## 5. Resin Coating

When coating products with resin, the relatively high resin curing stress may change inductance values.

For exterior coating, select resin carefully so that electrical and mechanical performance of the product is not affected.

#### 6. Caution for Use

This item is designed to have sufficient strength, but handle with care not to make it chipped or broken due to its ceramic structure.

- LOW Series
- Sharp material, such as a pair of tweezers, shall not touch to the winding portion to prevent the breaking of wire.
- Do not give excessive mechanical shock to the products mounted on the board to prevent the breaking of the core.
- In some mounting machines, when picking up components support pin pushes up the components from the bottom of base tape. In this case, please remove the support pin. The support pin may damage the components and break wire.
- LQH/LQN Series
- Sharp material, such as a pair of tweezers, shall not touch to the winding portion to prevent the breaking of wire.
- Do not give excessive mechanical shock to the products mounted on the board to prevent the breaking of the core.

#### LQP Series

- The pattern of the chip coil is covered with the protection film. But the handling the chip coil shall be taken care so that the chip coil would not be damaged with the pick-up nozzle, the sharp substance and so on.
- LQG□N/□C/□F Series
- There is possibility that the inductance value change due to magnetism. Don't use a magnet or a pair of tweezers with magnetism when chip coil are handled. (The tip of the tweezers should be molded with resin or pottery.)

#### 7. Handling

- ① Avoid applying excessive stress to products to prevent damage.
- ② Do not touch winding with sharp objects such as tweezers to prevent wire breakage.
- ③Do not apply excessive force to products mounted on boards to prevent core breakage.

#### 8. Operating Environment

Do not use products in corrosive gases atmosphere such as chlorine gas, acid or sulfide gas.

#### Storage Requirements

1) Storage Period

Products should be used within 12 months reckon from the date of our out-going inspection.

Solderability should be verified if this period is exceeded. (LQS33N/33C, LQP21A series should be used within 6 months.)

- 2 Storage conditions
- a) Store products in a warehouse in compliance with the following conditions:

Temperature : -10 to  $40^{\circ}$ C Humidity : 30 to 70% (relative humidity)

Do not subject products to rapid changes in temperature and humidity.

Do not store them in corrosive gases atmosphere such as one containing sulfurous acid gas or alkaline gas. This will prevent electrode oxidation which causes poor solderability and possible corrosion of coils.

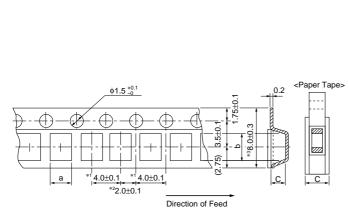
- b) Do not store products in bulk packaging to prevent collision among coils which causes core chipping and wire breakage.
- c) Store products on pallets to protect from humidity, dust, etc.
- d) Avoid heat shock, vibration, direct sunlight, etc.

#### 10. Transportations

Do not apply excessive vibration or mechanical shock to products.

# **Dimensions of Taping**

# LQG21N/21C/21F, LQG3216F, LQG10A/11A/11N, LQH1N/1C, LQN1A/1H, LQN21A, LQH3N/3C, LQP10A/11A, LQW1608A (8mm Tape)



# • Paper Tape

				Minimum Quantity		
Series	а	b	С	∮180mm Reel	φ330mm Reel	
LQG21NR10K10-2R2K10						
LQG21C1R0N00-100N00	1.45	2.25	1.1	4,000	10,000	
LQG21F1R0N00-2R2N00						
LQG10A	0.62	1.12	1.0	10,000	50,000	
LQG11A	1.05	1.85	1.0	4,000	10,000	
LQG11N	1.03	05   1.65	1.1	4,000	10,000	
LQP10A	0.70	1.20	1.0	10,000	_	
LQP11A	1.19	2.00	1.0	4,000	10,000	
LQW1608A	1.10	1.00	1.1	4,000	10,000	

#### LQG10A/LQP10A/LQW1608A

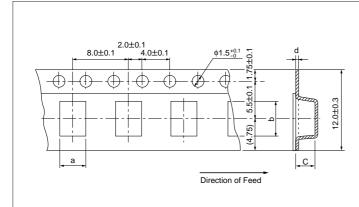
\*1:2.0±0.05 \*2:1.0±0.05 \*3:8.0±0.2

## Plastic Tape

				Minimum Quantity	
Series	а	b	С	∮180mm Reel	φ330mm Reel
LQG21N2R7K10-4R7K10					
LQG21C220N00-470N00	1.55	2.3	1.3	3,000	10,000
LQG21F4R7N00-470N00			1.3	3,000	10,000
LQG3216F	1.9	3.5			
LQH1N/1C · LQN1A/1H	1.9	3.6	2.0		
LQN21A	1.75	2.3	2.0	2,000	7,500
LQH3N/LQH3C	2.9	3.6	2.1		

(in mm)

# LQS33N/33C, LQH(N)4N, LQH4C, LQN6C, LQS66C (12mm Tape)



					Minimum Quantity		
Series	а	b	С	d	φ180mm Reel	φ330mm Reel	
LQS33N/LQS33C	3.9	3.7	1.9		1,000	_	
LQH(N)4N	2.6	4.0	2.7	0.3	500	2,500	
LQH4C	3.6   4.9   2.7		500	_			
LQN6C	5.4	6.1	5.0	0.4	250	1,500	
LQS66C	6.7	6.7	5.2	0.4	350	_	

(in mm)



# muRata

# Design Kit

## **■**DESIGN KIT


Various chip coils are available in design kits assembled according to application.

<Design Kit for High Frequency Range>

Part Number : EKLB11EB

Contents: LQW1608A/LQN21A/LQN1H/

LQP10A/LQP11A



# EKLB11EB

No.	Part Number	QTY. (pcs.)
1	LQW1608A3N9D00	20
2	LQW1608A4N7D00	20
3	LQW1608A5N6D00	20
4	LQW1608A6N8D00	20
5	LQW1608A8N2D00	20
6	LQW1608A10NJ00	20
7	LQW1608A12NJ00	20
8	LQW1608A15NJ00	20
9	LQW1608A18NJ00	20
10	LQW1608A22NJ00	20
11	LQW1608A27NJ00	20
12	LQW1608A33NJ00	20
13	LQW1608A39NJ00	20
14	LQW1608A47NJ00	20
15	LQW1608A56NJ00	20
16	LQW1608A68NJ00	20
17	LQW1608A82NJ00	20
18	LQW1608AR10J00	20
19	LQW1608AR12J00	20
20	LQW1608AR15J00	20
21	LQW1608AR18J00	20
22	LQW1608AR22J00	20
23	LQN21A3N3D04	20
24	LQN21A6N8D04	20
25	LQN21A8N2D04	20
26	LQN21A10NJ04	20
27	LQN21A12NJ04	20
28	LQN21A15NJ04	20
29	LQN21A18NJ04	20

No.         Part Number         OTY. (p           30         LQN21A22NJ04         20           31         LON21A27NJ04         20           32         LON21A33NJ04         20           33         LQN21A39NJ04         20           34         LQN21A56NJ04         20           35         LQN21A56NJ04         20           36         LQN21A6SNJ04         20           37         LQN21AR2NJ04         20           38         LQN21AR12J04         20           40         LQN21AR12J04         20           41         LQN21AR13J04         20           42         LQN21AR18J04         20           43         LQN1H818J04         20           43         LQN1H814K04         20           44         LQN1H814K04         20           45         LQN1HR14K04         20           46         LQN1HR21K04         20           47         LQN1HR29K04         20           48         LQN1HR59K04         20           49         LQN1HR59K04         20           49         LQN1HR59K04         20           51         LQN1HR59K04         20	No.	Dart Number	QTY. (pcs.)
31         LQN21A27NJ04         20           32         LQN21A33NJ04         20           34         LQN21A37NJ04         20           35         LQN21A6SNJ04         20           36         LQN21A6SNJ04         20           37         LQN21A82NJ04         20           38         LQN21AR10J04         20           40         LQN21AR15J04         20           41         LQN21AR15J04         20           42         LQN21AR2J04         20           43         LQN1HSJMK04         20           44         LQN1HSJMK04         20           45         LQN1HR34K04         20           46         LQN1HR21K04         20           47         LQN1HR29K04         20           48         LQN1HR29K04         20           48         LQN1HR29K04         20           49         LQN1HR39K04         20           49         LQN1HR36K04         20           50         LQN1HR36K04         20           51         LQN1HR36K04         20           52         LQN1HR36K04         20           53         LQN1A1NC00         20			<u> </u>
32 LQN21A33NJ04 20 33 LQN21A39NJ04 20 34 LQN21A47NJ04 20 35 LQN21A56NJ04 20 36 LQN21A68NJ04 20 37 LQN21A82NJ04 20 38 LQN21AR10J04 20 39 LQN21AR12J04 20 40 LQN21AR15J04 20 41 LQN21AR18J04 20 42 LQN21AR18J04 20 43 LQN1H54NK04 20 44 LQN1H95NK04 20 45 LQN1HR21K04 20 46 LQN1HR21K04 20 47 LQN1HR29K04 20 48 LQN1HR39K04 20 50 LQN1HR39K04 20 50 LQN1HR39K04 20 51 LQN1HR39K04 20 51 LQN1HR50K04 20 52 LQN1HR50K04 20 53 LQN1HR39K04 20 56 LQN1HR30K04 20 57 LQN1HR00C0 20 58 LQP10A1N0C00 20 56 LQP10A1N0C00 20 57 LQP10A1N0C00 20 58 LQP10A1N0C00 20 59 LQP10A1N0C00 20 56 LQP10A1N0C00 20 57 LQP10A2N2C00 20 58 LQP10A1N0C00 20 59 LQP10A3N9C00 20 60 LQP10A3N9C00 20 61 LQP10A3N9C00 20 62 LQP10A3N9C00 20 63 LQP10A5N6C00 20 64 LQP10A5N6C00 20 65 LQP10A5N6C00 20 66 LQP10A5N6C00 20 67 LQP10A5N6C00 20 68 LQP10A5N6C00 20 69 LQP10A5N6C00 20 70 LQP10A5N6C00 20 71 LQP10A5N6C00 20 72 LQP10A5N6C00 20 73 LQP10A1NSC00 20 74 LQP10A1NSC00 20 75 LQP10A5N6C00 20 77 LQP10A5N6C00 20 78 LQP10A1NSC00 20 79 LQP10A1NSC00 20 77 LQP10A5NGC00 20 77 LQP10A5NGC00 20 78 LQP10A1NSC00 20 79 LQP10A1NSC00 20 77 LQP10A5NGC00 20 78 LQP10A1NSC00 20 79 LQP10A1NSC00 20 77 LQP10A1NSC00 20 78 LQP10A1NSC00 20 79 LQP10A1NSC00 20 77 LQP10A1NSC00 20 78 LQP10A1NSC00 20 79 LQP10A1NSC00 20 70 LQP10A1NSC00 20 71 LQP10A1NSC00 20 72 LQP11A1NSC00 20 73 LQP10A1NSC00 20 74 LQP10A1NSC00 20 75 LQP10A1NSC00 20 76 LQP10A1NSC00 20 77 LQP10A1NSC00 20 78 LQP10A1NSC00 20 79 LQP10A1NSC00 20 70 LQP10A1NSC00 20 71 LQP10A1NSC00 20 71 LQP10A1NSC00 20 72 LQP11A1NSC00 20 73 LQP10A1NSC00 20 74 LQP10A1NSC00 20 75 LQP10A1NSC00 20 76 LQP10A1NSC00 20 77 LQP11A1NSC00 20 78 LQP11A1NSC00 20 79 LQP11A1NSC00 20 86 LQP11A1NSC00 20 87 LQP11A1NSC00 20 88 LQP11A1NSC00 20 89 LQP11A2NQC00 20			
33 LQN21A39NJ04 20 34 LQN21A56NJ04 20 35 LQN21A68NJ04 20 36 LQN21A68NJ04 20 37 LQN21A82NJ04 20 38 LQN21AR10J04 20 39 LQN21AR12J04 20 40 LQN21AR15J04 20 41 LQN21AR15J04 20 41 LQN21AR18J04 20 42 LQN21AR22J04 20 43 LQN1H54NK04 20 44 LQN1H95NK04 20 45 LQN1HR21K04 20 46 LQN1HR21K04 20 47 LQN1HR29K04 20 48 LQN1HR39K04 20 49 LQN1HR39K04 20 50 LQN1HR39K04 20 51 LQN1HR39K04 20 51 LQN1HR39K04 20 52 LQN1HR39K04 20 53 LQN1HR39K04 20 55 LQN1HR39K04 20 56 LQN1HR39K04 20 57 LQN1HR39K04 20 58 LQN1HR39K04 20 59 LQN1HR39K04 20 60 LQN1HR39K04 20 61 LQN1HR39K04 20 62 LQN1HR39K04 20 63 LQP10A1N3C00 20 64 LQP10A1N3C00 20 66 LQP10A1N3C00 20 67 LQP10A3N3C00 20 60 LQP10A3N3C00 20 61 LQP10A3N3C00 20 62 LQP10A3N3C00 20 63 LQP10A3N3C00 20 64 LQP10A3N3C00 20 65 LQP10A3N3C00 20 66 LQP10A3N3C00 20 67 LQP10A3N3C00 20 68 LQP10A3N3C00 20 69 LQP10A3N3C00 20 70 LQP10A3N3C00 20 71 LQP10A3N3C00 20 66 LQP10A1NSC00 20 77 LQP10A1NSC00 20 77 LQP10A2NC00 20 78 LQP10A1NSC00 20 79 LQP10A1NSC00 20 71 LQP10A3NG00 20 72 LQP10A1NSC00 20 73 LQP10A1NSC00 20 74 LQP10A3NG00 20 75 LQP11A1NSC00 20 76 LQP10A1NSC00 20 77 LQP10A1NSC00 20 78 LQP11A1NSC00 20 79 LQP11A1NSC00 20 79 LQP11A1NSC00 20 77 LQP11A3NGC00 20 77 LQP11A3NGC00 20 78 LQP11A3NGC00 20 79 LQP11A3NGC00 20 80 LQP11A3NGC00 20 81 LQP11A3NGC00 20 82 LQP11A3NGC00 20 83 LQP11A3NGC00 20 84 LQP11A3NGC00 20 85 LQP11A3NGC00 20 86 LQP11A3NGC00 20 87 LQP11A3NGC00 20 88 LQP11A3NGC00 20 88 LQP11A3NGC00 20 89 LQP11A3NGC00 20 80 LQP11A3NGC00 20 81 LQP11A3NGC00 20 82 LQP11A3NGC00 20 83 LQP11A3NGC00 20 84 LQP11A3NGC00 20 85 LQP11A3NGC00 20 86 LQP11A3NGC00 20 87 LQP11A3NGC00 20 88 LQP11A3NGC00 20 88 LQP11A3NGC00 20 89 LQP11A3NGC00 20 80 LQP11A3NGC00 20 81 LQP11A3NGC00 20 82 LQP11A3NGC00 20 83 LQP11A3NGC00 20 84 LQP11A3NGC00 20 86 LQP11A3NGC00 20 87 LQP11A3NGC00 20 88 LQP11A3NGC00 20 89 LQP11A3NGC00 20 80 LQP11A3NGC00 20 81 LQP11A3NGC00 20 81 LQP11A3NGC00 20 82 LQP11A3NGC00 20 83 LQP11A3NGC00 20 84 LQP11A3NGC00 20 85 LQP11A3NGC00 20 86 LQP11A3NGC00 20			
34			
35			
36         LQN21A68NJ04         20           37         LQN21A82NJ04         20           38         LQN21AR10J04         20           39         LQN21AR12J04         20           40         LQN21AR15J04         20           41         LQN21AR2J04         20           42         LQN21AR2J04         20           43         LQN1H5NK04         20           44         LQN1H95NK04         20           45         LQN1HR21K04         20           46         LQN1HR21K04         20           47         LQN1HR29K04         20           48         LQN1HR39K04         20           49         LQN1HR50K04         20           50         LQN1HR61K04         20           51         LQN1HR88K04         20           52         LQN1HR88K04         20           53         LQP10A1N2C00         20           54         LQP10A1N2C00         20           55         LQP10A1N8C00         20           56         LQP10A3N3C00         20           57         LQP10A3N3C00         20           60         LQP10A3N9C00         20			
37			
38         LQN21AR12J04         20           39         LQN21AR12J04         20           40         LQN21AR18J04         20           41         LQN21AR2J04         20           42         LQN21AR2J04         20           43         LQN1HS4NK04         20           44         LQN1HR5NK04         20           45         LQN1HR14K04         20           46         LQN1HR29K04         20           47         LQN1HR29K04         20           48         LQN1HR39K04         20           49         LQN1HR61K04         20           50         LQN1HR61K04         20           51         LQN1HR61K04         20           52         LQN1HR88K04         20           53         LQP10A1N2C00         20           54         LQN1HR3BK04         20           53         LQP10A1N2C00         20           54         LQP10A1N2C00         20           55         LQP10A1N2C00         20           56         LQP10A1N8C00         20           57         LQP10A2N7C00         20           58         LQP10A3N3C00         20			
39			
40 LQN21AR15J04 20 41 LQN21AR18J04 20 42 LQN21AR2J04 20 43 LQN1H5NK04 20 44 LQN1H9SNK04 20 45 LQN1HR14K04 20 46 LQN1HR21K04 20 47 LQN1HR29K04 20 48 LQN1HR39K04 20 49 LQN1HR50K04 20 50 LQN1HR50K04 20 51 LQN1HR50K04 20 52 LQN1HR50K04 20 53 LQP10A1N0C00 20 54 LQP10A1N5C00 20 55 LQP10A1N5C00 20 56 LQP10A2N7C00 20 57 LQP10A2N7C00 20 60 LQP10A3N3C00 20 61 LQP10A3N3C00 20 62 LQP10A5N6C00 20 63 LQP10A5N6C00 20 64 LQP10A5N6C00 20 65 LQP10A1NBC00 20 66 LQP10A1NBC00 20 67 LQP10A5N6C00 20 68 LQP10A5N6C00 20 69 LQP10A5N6C00 20 67 LQP10A5N6C00 20 68 LQP10A5N6C00 20 69 LQP10A5N6C00 20 67 LQP10A5N6C00 20 68 LQP10A1SNGO0 20 69 LQP10A1SNGO0 20 67 LQP10A1SNGO0 20 68 LQP10A1SNGO0 20 69 LQP11A1NSCO0 20 69 LQP11A1NSCO0 20 60 LQP11A1NSCO0 20 61 LQP11A3NGCO0 20 62 LQP11A3NGCO0 20 63 LQP11A1NSCO0 20 64 LQP11A3NGCO0 20 65 LQP11A3NGCO0 20 66 LQP11A3NGCO0 20 67 LQP11A3NGCO0 20 68 LQP11A4NTCO0 20 69 LQP11A4NTCO0 20 60 LQP11A4NNGO0 20			
41         LQN21AR18J04         20           42         LQN21AR22J04         20           43         LQN1H54NK04         20           44         LQN1H95NK04         20           45         LQN1HR14K04         20           46         LQN1HR29K04         20           47         LQN1HR59K04         20           48         LQN1HR50K04         20           50         LQN1HR61K04         20           51         LQN1HR75K04         20           52         LQN1HR88K04         20           52         LQN1HR88K04         20           53         LQP10A1N0C00         20           54         LQP10A1N5C00         20           55         LQP10A1N5C00         20           56         LQP10A1N5C00         20           57         LQP10A1NSC00         20           58         LQP10A1NSC00         20           59         LQP10A1NSC00         20           60         LQP10A2N7C00         20           61         LQP10A3N3C00         20           62         LQP10A3N9C00         20           63         LQP10A5N6C00         20 <tr< td=""><td></td><td></td><td></td></tr<>			
42 LQN21AR22J04 20 43 LQN1H54NK04 20 44 LQN1H95NK04 20 45 LQN1HR14K04 20 46 LQN1HR21K04 20 47 LQN1HR29K04 20 48 LQN1HR39K04 20 49 LQN1HR50K04 20 50 LQN1HR50K04 20 51 LQN1HR50K04 20 52 LQN1HR61K04 20 53 LQP10A1N0C00 20 54 LQP10A1N5C00 20 55 LQP10A1N5C00 20 56 LQP10A1N5C00 20 57 LQP10A2NZC00 20 58 LQP10A3N3C00 20 60 LQP10A3N3C00 20 61 LQP10A3N9C00 20 62 LQP10A3NSC00 20 63 LQP10A4N7C00 20 64 LQP10A5N6C00 20 65 LQP10A1NSC00 20 66 LQP10ASNSC00 20 67 LQP10ASNSC00 20 68 LQP10ASNSC00 20 67 LQP10ASNSC00 20 68 LQP10ASNSC00 20 67 LQP10ASNSC00 20 67 LQP10ASNSC00 20 68 LQP10ASNSC00 20 67 LQP10ASNSC00 20 68 LQP10ASNSC00 20 69 LQP10ASNSC00 20 70 LQP10ASNSC00 20 71 LQP10ASNSC00 20 72 LQP11ASNSC00 20 73 LQP11ASNSC00 20 74 LQP10ASNSC00 20 75 LQP11ASNSC00 20 76 LQP11ASNSC00 20 77 LQP11ASNSC00 20 78 LQP11ASNSC00 20 79 LQP11ASNSC00 20 80 LQP11ASNSC00 20 81 LQP11ASNSC00 20 82 LQP11ASNSC00 20 83 LQP11ASNSC00 20 84 LQP11ASNSC00 20 85 LQP11ASNSC00 20 86 LQP11ASNSC00 20 87 LQP11ASNSC00 20 88 LQP11ASNSC00 20 89 LQP11ASNSC00 20 80 LQP11ASNSC00 20 81 LQP11ASNSC00 20 82 LQP11ASNSC00 20 83 LQP11ASNSC00 20 84 LQP11ASNSC00 20 85 LQP11ASNSC00 20 86 LQP11ASNSC00 20 87 LQP11ASNSC00 20 88 LQP11ASNSC00 20 89 LQP11ASNSC00 20 80 LQP11ASNSC00 20 81 LQP11ASNSC00 20 81 LQP11ASNSC00 20 82 LQP11ASNSC00 20 83 LQP11ASNSC00 20 84 LQP11ASNSC00 20 86 LQP11ASNSC00 20 87 LQP11ASNSC00 20 88 LQP11ASNSC00 20 88 LQP11ASNSC00 20 88 LQP11ASNSC00 20 89 LQP11ASNSC00 20 89 LQP11ASNSC00 20 80 LQP11ASNSC00 20 80 LQP11ASNSC00 20 80 LQP11ASNSC00 20			
43         LQN1H54NK04         20           44         LQN1H95NK04         20           45         LQN1HR14K04         20           46         LQN1HR21K04         20           47         LQN1HR39K04         20           48         LQN1HR39K04         20           49         LQN1HR50K04         20           50         LQN1HR61K04         20           51         LQN1HR8K04         20           52         LQN1HR8BK04         20           53         LQP10A1N0C00         20           54         LQP10A1N2C00         20           55         LQP10A1N8C00         20           56         LQP10A1N8C00         20           57         LQP10A2N7C00         20           58         LQP10A2N7C00         20           59         LQP10A3N3C00         20           60         LQP10A3N3C00         20           61         LQP10A4N7C00         20           62         LQP10A4N7C00         20           63         LQP10A6N8C00         20           64         LQP10A6N8C00         20           65         LQP10A12NG00         20			
44         LQN1H95NK04         20           45         LQN1HR21K04         20           46         LQN1HR21K04         20           47         LQN1HR29K04         20           48         LQN1HR39K04         20           49         LQN1HR50K04         20           50         LQN1HR61K04         20           51         LQN1HR75K04         20           52         LQN1HR88K04         20           53         LQP10A1N0C00         20           54         LQP10A1N2C00         20           55         LQP10A1N5C00         20           56         LQP10A1N5C00         20           57         LQP10A2N2C00         20           58         LQP10A2N7C00         20           59         LQP10A3N9C00         20           60         LQP10A3N9C00         20           61         LQP10A4N7C00         20           62         LQP10A5N6C00         20           63         LQP10A6N8C00         20           64         LQP10A8N2C00         20           65         LQP10A1SNG00         20           66         LQP1A1SNG00         20 <tr< td=""><td></td><td></td><td></td></tr<>			
45 LQN1HR14K04 20 46 LQN1HR21K04 20 47 LQN1HR29K04 20 48 LQN1HR39K04 20 49 LQN1HR50K04 20 50 LQN1HR61K04 20 51 LQN1HR75K04 20 52 LQN1HR88K04 20 53 LQP10A1N0C00 20 54 LQP10A1N2C00 20 55 LQP10A1N2C00 20 56 LQP10A1NSC00 20 57 LQP10A2N2C00 20 58 LQP10A3N3C00 20 60 LQP10A3N3C00 20 61 LQP10A3N3C00 20 62 LQP10A3N9C00 20 63 LQP10A6N8C00 20 64 LQP10A6N8C00 20 65 LQP10A1NSC00 20 66 LQP10A3N3C00 20 67 LQP10A5N6C00 20 68 LQP10A5N6C00 20 69 LQP10A5N6C00 20 67 LQP10A1NSC00 20 67 LQP10A1NSC00 20 67 LQP10A1NSC00 20 68 LQP10A1NSC00 20 69 LQP10A1NSC00 20 70 LQP10A1NSC00 20 71 LQP10A1NSC00 20 72 LQP10A1NSC00 20 73 LQP10A1NSC00 20 74 LQP10A1NSC00 20 75 LQP10A1NSC00 20 77 LQP10A2NG00 20 77 LQP10A3NG00 20 78 LQP11A1NSC00 20 79 LQP11A1NSC00 20 77 LQP11A3NG00 20 78 LQP11A1NSC00 20 79 LQP11A3NGC00 20 79 LQP11A3NGC00 20 80 LQP11A3NGC00 20 81 LQP11A3NGC00 20 82 LQP11A3NGC00 20 83 LQP11A3NGC00 20 84 LQP11A3NGC00 20 85 LQP11A3NGC00 20 86 LQP11A4NTC00 20 87 LQP11A3NGC00 20 88 LQP11A3NGC00 20 89 LQP11A4NTC00 20 80 LQP11A3NGC00 20 81 LQP11A3NGC00 20 82 LQP11A3NGC00 20 83 LQP11A3NGC00 20 84 LQP11A3NGC00 20 85 LQP11A3NGC00 20 86 LQP11A3NGC00 20			
46         LQN1HR21K04         20           47         LQN1HR29K04         20           48         LQN1HR39K04         20           49         LQN1HR50K04         20           50         LQN1HR61K04         20           51         LQN1HR75K04         20           52         LQN1HR88K04         20           53         LQP10A1N0C00         20           54         LQP10A1N5C00         20           55         LQP10A1N8C00         20           56         LQP10A2N2C00         20           57         LQP10A2N2C00         20           58         LQP10A2N7C00         20           59         LQP10A3N3C00         20           60         LQP10A3N9C00         20           61         LQP10A4N7C00         20           62         LQP10A5N6C00         20           63         LQP10A5N6C00         20           64         LQP10A8N2C00         20           65         LQP10A1NG00         20           66         LQP10A1SNG00         20           67         LQP10A2NG00         20           68         LQP1A3NG00         20			
47         LQN1HR29K04         20           48         LQN1HR39K04         20           49         LQN1HR61K04         20           50         LQN1HR75K04         20           51         LQN1HR88K04         20           52         LQN1HR88K04         20           53         LQP10A1N0C00         20           54         LQP10A1N5C00         20           55         LQP10A1N8C00         20           56         LQP10A2N2C00         20           57         LQP10A2N7C00         20           58         LQP10A3N3C00         20           60         LQP10A3N9C00         20           61         LQP10A3N9C00         20           62         LQP10A5N6C00         20           63         LQP10A5N6C00         20           64         LQP10A8N2C00         20           65         LQP10A8N2C00         20           66         LQP10A1SNG00         20           67         LQP10A1SNG00         20           68         LQP10A1SNG00         20           69         LQP10A1SNG00         20           69         LQP10A1SNG00         20			
48         LQN1HR39K04         20           49         LQN1HR50K04         20           50         LQN1HR61K04         20           51         LQN1HR88K04         20           52         LQN1HR88K04         20           53         LQP10A1N0C00         20           54         LQP10A1N2C00         20           55         LQP10A1N8C00         20           56         LQP10A2N2C00         20           57         LQP10A2N7C00         20           59         LQP10A3N3C00         20           60         LQP10A3N9C00         20           61         LQP10A4N7C00         20           62         LQP10A5N6C00         20           63         LQP10A5N6C00         20           64         LQP10A5N6C00         20           65         LQP10A5N6C00         20           66         LQP10A1SNG00         20           67         LQP10A1SNG00         20           68         LQP10A1SNG00         20           69         LQP10A1SNG00         20           70         LQP10A2NG00         20           71         LQP10A2NG00         20			
49         LQN1HR50K04         20           50         LQN1HR61K04         20           51         LQN1HR75K04         20           52         LQN1HR88K04         20           53         LQP10A1N0C00         20           54         LQP10A1N2C00         20           55         LQP10A1N8C00         20           56         LQP10A1N8C00         20           57         LQP10A2N7C00         20           58         LQP10A2N7C00         20           59         LQP10A3N3C00         20           60         LQP10A3N9C00         20           61         LQP10A4N7C00         20           62         LQP10A5N6C00         20           63         LQP10A5N6C00         20           64         LQP10A6N8C00         20           65         LQP10A1NRG00         20           66         LQP10A1NRG00         20           67         LQP10A1NRG00         20           68         LQP10A1NRG00         20           67         LQP10A1NRG00         20           68         LQP10A1NRG00         20           70         LQP10A1NRG00         20			
50         LQN1HR61K04         20           51         LQN1HR75K04         20           52         LQN1HR88K04         20           53         LQP10A1N0C00         20           54         LQP10A1N5C00         20           55         LQP10A1N8C00         20           56         LQP10A2N2C00         20           57         LQP10A2N7C00         20           58         LQP10A2N7C00         20           59         LQP10A3N3C00         20           60         LQP10A3N9C00         20           61         LQP10A4N7C00         20           62         LQP10A5N6C00         20           63         LQP10A5N6C00         20           64         LQP10A8N2C00         20           65         LQP10A12NG00         20           66         LQP10A12NG00         20           67         LQP10A12NG00         20           68         LQP10A13NG00         20           69         LQP10A2NG00         20           70         LQP1A3NG00         20           71         LQP10A3NG00         20           72         LQP11A1NSC00         20			
51         LQN1HR75K04         20           52         LQN1HR88K04         20           53         LQP10A1N0C00         20           54         LQP10A1N5C00         20           55         LQP10A1N8C00         20           56         LQP10A2N2C00         20           57         LQP10A2N7C00         20           58         LQP10A2N7C00         20           59         LQP10A3N3C00         20           60         LQP10A3N9C00         20           61         LQP10A4N7C00         20           62         LQP10A5N6C00         20           63         LQP10A5N6C00         20           64         LQP10A8N2C00         20           65         LQP10A1NG00         20           66         LQP10A1SNG00         20           67         LQP10A1SNG00         20           68         LQP10A1SNG00         20           69         LQP10A2NG00         20           70         LQP10A2NG00         20           71         LQP10A3NG00         20           72         LQP11A1N3C00         20           73         LQP1A2NG00         20      <		LQN1HR50K04	
52         LQN1HR88K04         20           53         LQP10A1N0C00         20           54         LQP10A1N2C00         20           55         LQP10A1N8C00         20           56         LQP10A1N8C00         20           57         LQP10A2N2C00         20           58         LQP10A2N7C00         20           59         LQP10A3N3C00         20           60         LQP10A3N9C00         20           61         LQP10A5N6C00         20           62         LQP10A5N6C00         20           63         LQP10A6N8C00         20           64         LQP10A8N2C00         20           65         LQP10A1NG00         20           66         LQP10A1SNG00         20           67         LQP10A1SNG00         20           68         LQP10A1SNG00         20           69         LQP10A2NG00         20           70         LQP10A3NG00         20           71         LQP10A3NG00         20           72         LQP11A1N3C00         20           73         LQP11A1N3C00         20           74         LQP11ANNG00         20			
53         LQP10A1N0C00         20           54         LQP10A1N2C00         20           55         LQP10A1N5C00         20           56         LQP10A1N8C00         20           57         LQP10A2N2C00         20           58         LQP10A2N7C00         20           59         LQP10A3N3C00         20           60         LQP10A3N9C00         20           61         LQP10A4N7C00         20           62         LQP10A5N6C00         20           63         LQP10A6N8C00         20           64         LQP10A6N8C00         20           65         LQP10A10NG00         20           66         LQP10A12NG00         20           67         LQP10A15NG00         20           68         LQP10A18NG00         20           69         LQP10A22NG00         20           70         LQP10A23NG00         20           71         LQP10A33NG00         20           72         LQP11A1N3C00         20           73         LQP11A1N8C00         20           75         LQP11A1N8C00         20           76         LQP11A3N9C00         20 <td></td> <td></td> <td></td>			
54         LQP10A1N2C00         20           55         LQP10A1N5C00         20           56         LQP10A1N8C00         20           57         LQP10A2N2C00         20           58         LQP10A2N7C00         20           59         LQP10A3N3C00         20           60         LQP10A3N9C00         20           61         LQP10A5N6C00         20           62         LQP10A5N6C00         20           63         LQP10A6N8C00         20           64         LQP10A8N2C00         20           65         LQP10A1NG00         20           66         LQP10A1SNG00         20           67         LQP10A1SNG00         20           68         LQP10A1SNG00         20           69         LQP10A1SNG00         20           69         LQP10A1SNG00         20           70         LQP10A2NG00         20           71         LQP10A2NG00         20           72         LQP10A2NG00         20           73         LQP10A2NG00         20           74         LQP10A3NG00         20           75         LQP11A1NSC00         20			
55         LQP10A1N5C00         20           56         LQP10A1N8C00         20           57         LQP10A2N2C00         20           58         LQP10A2N7C00         20           59         LQP10A3N3C00         20           60         LQP10A3N9C00         20           61         LQP10A4N7C00         20           62         LQP10A5N6C00         20           63         LQP10A6N8C00         20           64         LQP10A8N2C00         20           65         LQP10A10NG00         20           66         LQP10A12NG00         20           67         LQP10A18NG00         20           68         LQP10A2NG00         20           69         LQP10A2NG00         20           70         LQP10A2NG00         20           71         LQP10A3NS000         20           72         LQP10A18NG00         20           73         LQP11A1NSC00         20           74         LQP11A1NSC00         20           75         LQP11A1NSC00         20           76         LQP11A2NC00         20           78         LQP11A3N3C00         20		LQP10A1N0C00	
56         LQP10A1N8C00         20           57         LQP10A2N2C00         20           58         LQP10A2N7C00         20           59         LQP10A3N3C00         20           60         LQP10A3N9C00         20           61         LQP10A4N7C00         20           62         LQP10A5N6C00         20           63         LQP10A6N8C00         20           64         LQP10A8N2C00         20           65         LQP10A10NG00         20           66         LQP10A12NG00         20           67         LQP10A15NG00         20           68         LQP10A2NG00         20           69         LQP10A2NG00         20           70         LQP10A2NG00         20           71         LQP10A3NRG00         20           72         LQP10A18NG00         20           73         LQP10A2NG00         20           74         LQP10A3NRG00         20           73         LQP11A1N8C00         20           74         LQP11A1N8C00         20           75         LQP11A2NC00         20           76         LQP11A3N3C00         20		LQP10A1N2C00	
57         LQP10A2N2C00         20           58         LQP10A2N7C00         20           59         LQP10A3N3C00         20           60         LQP10A3N9C00         20           61         LQP10A4N7C00         20           62         LQP10A5N6C00         20           63         LQP10A6N8C00         20           64         LQP10A8N2C00         20           65         LQP10A10NG00         20           66         LQP10A12NG00         20           67         LQP10A15NG00         20           68         LQP10A2NG00         20           69         LQP10A2NG00         20           70         LQP10A3NRG00         20           71         LQP10A2NG00         20           72         LQP10A3NRG00         20           73         LQP10A3NRG00         20           74         LQP11A1NSC00         20           75         LQP11A1NSC00         20           76         LQP11A2NC00         20           77         LQP11A3N3C00         20           78         LQP11A5NGC00         20           79         LQP11A6N8C00         20	55	LQP10A1N5C00	20
58         LQP10A2N7C00         20           59         LQP10A3N3C00         20           60         LQP10A3N9C00         20           61         LQP10A4N7C00         20           62         LQP10A5N6C00         20           63         LQP10A6N8C00         20           64         LQP10A8N2C00         20           65         LQP10A10NG00         20           66         LQP10A12NG00         20           67         LQP10A15NG00         20           68         LQP10A2NG00         20           69         LQP10A2NG00         20           70         LQP10A3NG00         20           71         LQP10A3NG00         20           72         LQP11A1N3C00         20           73         LQP11A1N3C00         20           74         LQP11A1N8C00         20           75         LQP11A2N7C00         20           76         LQP11A3N3C00         20           78         LQP11A3N9C00         20           79         LQP11A6N8C00         20           80         LQP11A6N8C00         20           81         LQP11A6N8C00         20	56	LQP10A1N8C00	20
59         LQP10A3N3C00         20           60         LQP10A3N9C00         20           61         LQP10A4N7C00         20           62         LQP10A5N6C00         20           63         LQP10A6N8C00         20           64         LQP10A8N2C00         20           65         LQP10A10NG00         20           66         LQP10A12NG00         20           67         LQP10A15NG00         20           68         LQP10A2NG00         20           69         LQP10A2NG00         20           70         LQP10A3NG00         20           71         LQP10A3NG00         20           72         LQP11A1N3C00         20           73         LQP11A1N8C00         20           74         LQP11A1N8C00         20           75         LQP11A2N7C00         20           76         LQP11A3N3C00         20           78         LQP11A3N9C00         20           79         LQP11A6N8C00         20           80         LQP11A6N8C00         20           81         LQP11A6N8C00         20           82         LQP11A6N8C00         20	57	LQP10A2N2C00	20
60         LQP10A3N9C00         20           61         LQP10A4N7C00         20           62         LQP10A5N6C00         20           63         LQP10A6N8C00         20           64         LQP10A8N2C00         20           65         LQP10A10NG00         20           66         LQP10A12NG00         20           67         LQP10A15NG00         20           68         LQP10A2NG00         20           69         LQP10A2NG00         20           70         LQP10A3NG00         20           71         LQP10A3NG00         20           72         LQP11A1N3C00         20           73         LQP11A1N8C00         20           74         LQP11A1N8C00         20           75         LQP11A2N7C00         20           76         LQP11A3N3C00         20           77         LQP11A3N9C00         20           80         LQP11A5N6C00         20           81         LQP11A6N8C00         20           82         LQP11A6N8C00         20           83         LQP11A10NG00         20           84         LQP11A1NG00         20	58	LQP10A2N7C00	20
61         LQP10A4N7C00         20           62         LQP10A5N6C00         20           63         LQP10A6N8C00         20           64         LQP10A8N2C00         20           65         LQP10A10NG00         20           66         LQP10A12NG00         20           67         LQP10A18NG00         20           68         LQP10A2NG00         20           69         LQP10A2NG00         20           70         LQP10A3NG00         20           71         LQP10A3NG00         20           72         LQP11A1N3C00         20           73         LQP11A1N5C00         20           74         LQP11A1N8C00         20           75         LQP11A2N7C00         20           76         LQP11A3N3C00         20           77         LQP11A3N9C00         20           79         LQP11A5N6C00         20           80         LQP11A5N6C00         20           81         LQP11A6N8C00         20           82         LQP11A6N8C00         20           83         LQP11A10NG00         20           84         LQP11A1SNG00         20	59	LQP10A3N3C00	20
62         LQP10A5N6C00         20           63         LQP10A6N8C00         20           64         LQP10A8N2C00         20           65         LQP10A10NG00         20           66         LQP10A12NG00         20           67         LQP10A15NG00         20           68         LQP10A18NG00         20           69         LQP10A22NG00         20           70         LQP10A27NG00         20           71         LQP10A33NG00         20           72         LQP11A1N3C00         20           73         LQP11A1N8C00         20           74         LQP11A1N8C00         20           75         LQP11A2N7C00         20           76         LQP11A3N3C00         20           77         LQP11A3N9C00         20           79         LQP11A4N7C00         20           80         LQP11A5N6C00         20           81         LQP11A6N8C00         20           82         LQP11A6N8C00         20           83         LQP11A10NG00         20           84         LQP11A1NG00         20           85         LQP11A1SNG00         20 <td>60</td> <td>LQP10A3N9C00</td> <td>20</td>	60	LQP10A3N9C00	20
63         LQP10A6N8C00         20           64         LQP10A8N2C00         20           65         LQP10A10NG00         20           66         LQP10A12NG00         20           67         LQP10A15NG00         20           68         LQP10A18NG00         20           69         LQP10A22NG00         20           70         LQP10A27NG00         20           71         LQP10A33NG00         20           72         LQP11A1N3C00         20           73         LQP11A1N5C00         20           74         LQP11A1N8C00         20           75         LQP11A2N7C00         20           76         LQP11A3N3C00         20           77         LQP11A3N9C00         20           79         LQP11A4N7C00         20           80         LQP11A5N6C00         20           81         LQP11A6N8C00         20           82         LQP11A6N8C00         20           83         LQP11A10NG00         20           84         LQP11A12NG00         20           85         LQP11A18NG00         20           86         LQP11A18NG00         20 <td></td> <td>LQP10A4N7C00</td> <td>20</td>		LQP10A4N7C00	20
64         LQP10A8N2C00         20           65         LQP10A10NG00         20           66         LQP10A12NG00         20           67         LQP10A15NG00         20           68         LQP10A18NG00         20           69         LQP10A22NG00         20           70         LQP10A33NG00         20           71         LQP10A33NG00         20           72         LQP11A1N3C00         20           73         LQP11A1N8C00         20           74         LQP11A2N2C00         20           75         LQP11A2N7C00         20           76         LQP11A3N3C00         20           78         LQP11A3N9C00         20           79         LQP11A5N6C00         20           80         LQP11A6N8C00         20           81         LQP11A6N8C00         20           82         LQP11A8N2C00         20           83         LQP11A10NG00         20           84         LQP11A1SNG00         20           85         LQP11A18NG00         20           86         LQP11A18NG00         20           87         LQP11A22NG00         20 <td>62</td> <td>LQP10A5N6C00</td> <td>20</td>	62	LQP10A5N6C00	20
65         LQP10A10NG00         20           66         LQP10A12NG00         20           67         LQP10A15NG00         20           68         LQP10A18NG00         20           69         LQP10A22NG00         20           70         LQP10A33NG00         20           71         LQP10A33NG00         20           72         LQP11A1N3C00         20           73         LQP11A1N8C00         20           74         LQP11A2N2C00         20           75         LQP11A2N7C00         20           76         LQP11A3N3C00         20           78         LQP11A3N9C00         20           79         LQP11A4N7C00         20           80         LQP11A5N6C00         20           81         LQP11A6N8C00         20           82         LQP11A8N2C00         20           83         LQP11A10NG00         20           84         LQP11A1SNG00         20           85         LQP11A1SNG00         20           86         LQP11A18NG00         20           87         LQP11A12NG00         20	63	LQP10A6N8C00	20
66         LQP10A12NG00         20           67         LQP10A15NG00         20           68         LQP10A18NG00         20           69         LQP10A2NG00         20           70         LQP10A3NG00         20           71         LQP10A33NG00         20           72         LQP11A1N3C00         20           73         LQP11A1N8C00         20           74         LQP11A2N2C00         20           75         LQP11A2N7C00         20           76         LQP11A3N3C00         20           77         LQP11A3N9C00         20           78         LQP11A3N9C00         20           80         LQP11A6N8C00         20           81         LQP11A6N8C00         20           82         LQP11A8N2C00         20           83         LQP11A10NG00         20           84         LQP11A1SNG00         20           85         LQP11A1SNG00         20           86         LQP11A2NRO00         20           87         LQP11A2NRO00         20	64	LQP10A8N2C00	20
67         LQP10A15NG00         20           68         LQP10A18NG00         20           69         LQP10A22NG00         20           70         LQP10A27NG00         20           71         LQP10A33NG00         20           72         LQP11A1N3C00         20           73         LQP11A1N8C00         20           74         LQP11A2N2C00         20           75         LQP11A2N7C00         20           76         LQP11A3N3C00         20           77         LQP11A3N9C00         20           78         LQP11A3N9C00         20           80         LQP11A6N8C00         20           81         LQP11A6N8C00         20           82         LQP11A8N2C00         20           83         LQP11A10NG00         20           84         LQP11A1SNG00         20           85         LQP11A1SNG00         20           86         LQP11A1SNG00         20           87         LQP11A2NRO00         20	65	LQP10A10NG00	20
68         LQP10A18NG00         20           69         LQP10A22NG00         20           70         LQP10A27NG00         20           71         LQP10A33NG00         20           72         LQP11A1N3C00         20           73         LQP11A1N8C00         20           74         LQP11A2N2C00         20           75         LQP11A2N7C00         20           76         LQP11A3N3C00         20           77         LQP11A3N9C00         20           78         LQP11A3N9C00         20           79         LQP11A6N6C00         20           80         LQP11A5N6C00         20           81         LQP11A6N8C00         20           82         LQP11A8N2C00         20           83         LQP11A10NG00         20           84         LQP11A15NG00         20           85         LQP11A18NG00         20           86         LQP11A18NG00         20           87         LQP11A2NG00         20	66	LQP10A12NG00	20
69         LQP10A22NG00         20           70         LQP10A27NG00         20           71         LQP10A33NG00         20           72         LQP11A1N3C00         20           73         LQP11A1N8C00         20           74         LQP11A2N2C00         20           75         LQP11A2N7C00         20           76         LQP11A3N3C00         20           77         LQP11A3N9C00         20           78         LQP11A3N9C00         20           79         LQP11A4N7C00         20           80         LQP11A5N6C00         20           81         LQP11A6N8C00         20           82         LQP11A8N2C00         20           83         LQP11A10NG00         20           84         LQP11A1SNG00         20           85         LQP11A1SNG00         20           86         LQP11A1SNG00         20           87         LQP11A22NG00         20	67	LQP10A15NG00	20
70         LQP10A27NG00         20           71         LQP10A33NG00         20           72         LQP11A1N3C00         20           73         LQP11A1N5C00         20           74         LQP11A2N2C00         20           75         LQP11A2N7C00         20           76         LQP11A3N3C00         20           77         LQP11A3N9C00         20           78         LQP11A3N9C00         20           79         LQP11A4N7C00         20           80         LQP11A5N6C00         20           81         LQP11A6N8C00         20           82         LQP11A8N2C00         20           83         LQP11A10NG00         20           84         LQP11A1SNG00         20           85         LQP11A1SNG00         20           86         LQP11A1SNG00         20           87         LQP11A22NG00         20	68	LQP10A18NG00	20
71         LQP10A33NG00         20           72         LQP11A1N3C00         20           73         LQP11A1N5C00         20           74         LQP11A1N8C00         20           75         LQP11A2N2C00         20           76         LQP11A2N7C00         20           77         LQP11A3N3C00         20           78         LQP11A3N9C00         20           79         LQP11A4N7C00         20           80         LQP11A5N6C00         20           81         LQP11A6N8C00         20           82         LQP11A8N2C00         20           83         LQP11A10NG00         20           84         LQP11A1SNG00         20           85         LQP11A1SNG00         20           86         LQP11A18NG00         20           87         LQP11A22NG00         20	69	LQP10A22NG00	20
72         LQP11A1N3C00         20           73         LQP11A1N5C00         20           74         LQP11A1N8C00         20           75         LQP11A2N2C00         20           76         LQP11A2N7C00         20           77         LQP11A3N3C00         20           78         LQP11A3N9C00         20           79         LQP11A4N7C00         20           80         LQP11A5N6C00         20           81         LQP11A6N8C00         20           82         LQP11A8N2C00         20           83         LQP11A10NG00         20           84         LQP11A12NG00         20           85         LQP11A18NG00         20           86         LQP11A18NG00         20           87         LQP11A22NG00         20	70	LQP10A27NG00	20
73         LQP11A1N5C00         20           74         LQP11A1N8C00         20           75         LQP11A2N2C00         20           76         LQP11A2N7C00         20           77         LQP11A3N3C00         20           78         LQP11A3N9C00         20           79         LQP11A4N7C00         20           80         LQP11A5N6C00         20           81         LQP11A6N8C00         20           82         LQP11A8N2C00         20           83         LQP11A10NG00         20           84         LQP11A12NG00         20           85         LQP11A15NG00         20           86         LQP11A18NG00         20           87         LQP11A22NG00         20	71	LQP10A33NG00	20
74       LQP11A1N8C00       20         75       LQP11A2N2C00       20         76       LQP11A2N7C00       20         77       LQP11A3N3C00       20         78       LQP11A3N9C00       20         79       LQP11A4N7C00       20         80       LQP11A5N6C00       20         81       LQP11A6N8C00       20         82       LQP11A8N2C00       20         83       LQP11A10NG00       20         84       LQP11A12NG00       20         85       LQP11A15NG00       20         86       LQP11A18NG00       20         87       LQP11A22NG00       20	72	LQP11A1N3C00	20
74       LQP11A1N8C00       20         75       LQP11A2N2C00       20         76       LQP11A2N7C00       20         77       LQP11A3N3C00       20         78       LQP11A3N9C00       20         79       LQP11A4N7C00       20         80       LQP11A5N6C00       20         81       LQP11A6N8C00       20         82       LQP11A8N2C00       20         83       LQP11A10NG00       20         84       LQP11A12NG00       20         85       LQP11A15NG00       20         86       LQP11A18NG00       20         87       LQP11A22NG00       20	73	LQP11A1N5C00	20
76         LQP11A2N7C00         20           77         LQP11A3N3C00         20           78         LQP11A3N9C00         20           79         LQP11A4N7C00         20           80         LQP11A5N6C00         20           81         LQP11A6N8C00         20           82         LQP11A8N2C00         20           83         LQP11A10NG00         20           84         LQP11A12NG00         20           85         LQP11A15NG00         20           86         LQP11A18NG00         20           87         LQP11A22NG00         20	74		20
77         LQP11A3N3C00         20           78         LQP11A3N9C00         20           79         LQP11A4N7C00         20           80         LQP11A5N6C00         20           81         LQP11A6N8C00         20           82         LQP11A8N2C00         20           83         LQP11A10NG00         20           84         LQP11A12NG00         20           85         LQP11A15NG00         20           86         LQP11A18NG00         20           87         LQP11A22NG00         20	75	LQP11A2N2C00	20
77         LQP11A3N3C00         20           78         LQP11A3N9C00         20           79         LQP11A4N7C00         20           80         LQP11A5N6C00         20           81         LQP11A6N8C00         20           82         LQP11A8N2C00         20           83         LQP11A10NG00         20           84         LQP11A12NG00         20           85         LQP11A15NG00         20           86         LQP11A18NG00         20           87         LQP11A22NG00         20	76	LQP11A2N7C00	20
78         LQP11A3N9C00         20           79         LQP11A4N7C00         20           80         LQP11A5N6C00         20           81         LQP11A6N8C00         20           82         LQP11A8N2C00         20           83         LQP11A10NG00         20           84         LQP11A12NG00         20           85         LQP11A15NG00         20           86         LQP11A18NG00         20           87         LQP11A22NG00         20	77		20
79         LQP11A4N7C00         20           80         LQP11A5N6C00         20           81         LQP11A6N8C00         20           82         LQP11A8N2C00         20           83         LQP11A10NG00         20           84         LQP11A12NG00         20           85         LQP11A15NG00         20           86         LQP11A18NG00         20           87         LQP11A22NG00         20			
80         LQP11A5N6C00         20           81         LQP11A6N8C00         20           82         LQP11A8N2C00         20           83         LQP11A10NG00         20           84         LQP11A12NG00         20           85         LQP11A15NG00         20           86         LQP11A18NG00         20           87         LQP11A22NG00         20			20
81       LQP11A6N8C00       20         82       LQP11A8N2C00       20         83       LQP11A10NG00       20         84       LQP11A12NG00       20         85       LQP11A15NG00       20         86       LQP11A18NG00       20         87       LQP11A22NG00       20			
82         LQP11A8N2C00         20           83         LQP11A10NG00         20           84         LQP11A12NG00         20           85         LQP11A15NG00         20           86         LQP11A18NG00         20           87         LQP11A22NG00         20			
83         LQP11A10NG00         20           84         LQP11A12NG00         20           85         LQP11A15NG00         20           86         LQP11A18NG00         20           87         LQP11A22NG00         20			
84         LQP11A12NG00         20           85         LQP11A15NG00         20           86         LQP11A18NG00         20           87         LQP11A22NG00         20			_
85         LQP11A15NG00         20           86         LQP11A18NG00         20           87         LQP11A22NG00         20			
86         LQP11A18NG00         20           87         LQP11A22NG00         20			
87 LQP11A22NG00 20			
89 LQP11A33NG00 20			

• Please use the products in this Design Kit for experiment or test production, but do not use for mass production. When useing for mass production, please order them after confirming detailed specifications by approving the appropriate individual specifications sheet.

< Design Kit for General Frequency Range>

Part Number : EKLB21EB

Contents : LQH3C/LQH3N/LQH4C/LQH4N/LQN4N

## EKLB21EB


(pcs.) 20 20 20 20 20 20 20 20 20
20 20 20 20 20 20 20 20
20 20 20 20 20 20 20
20 20 20 20 20 20
20 20 20 20
20 20 20
20
20
20
20
20
20
20
20
20
20
20
20
20
20
20
20
20
20
20
20
20
20
20
20
20
20
20
20
20
20
20
20
20
20
20

No.	Part Number	QTY. (pcs.)
44	LQH4C330K04	20
45	LQH4C470K04	20
46	LQH4C680K04	20
47	LQH4C101K04	20
48	LQH4C151K04	20
49	LQH4C221K04	20
50	LQH4C331K04	20
51	LQH4C471K04	20
52	LQH4N180K04	20
53	LQH4N270K04	20
54	LQH4N390K04	20
55	LQH4N560K04	20
56	LQH4N820K04	20
57	LQH4N121K04	20
58	LQH4N221K04	20
59	LQH4N331K04	20
60	LQH4N471K04	20
61	LQH4N681K04	20
62	LQH4N821K04	20
63	LQH4N102K04	20
64	LQH4N122K04	20
65	LQH4N152K04	20
66	LQN4N182K04	20
67	LQN4N222K04	20

• Please use the products in this Design Kit for experiment or test production, but do not use for mass production. When useing for mass production, please order them after confirming detailed specifications by approving the appropriate individual specification sheet.

Part Number	Contents	
EKLM11UB	LQP11A	
EKLM12UA	LQN21A	
EKLM13UA	LQG11A	
EKLM14UB	LQP10A	
EKLM15UA	LQG10A	
EKLM16UA	LQW1608A tight tolerance (±2% 0.2nH)	
EKLM17UA	LQW1608A tolerance (±5% 0.5nH)	
EKLM21UA	LQG21N/LQG21C	

## <Design Kit for Individual Series>



#### EKLM11UB

N- DIN LOTY ( )			
No.	Part Number	QTY. (pcs.)	
1	LQP11A1N3C00	20	
2	LQP11A1N5C00	20	
3	LQP11A1N8C00	20	
4	LQP11A2N2C00	20	
5	LQP11A2N7C00	20	
6	LQP11A3N3C00	20	
7	LQP11A3N9C00	20	
8	LQP11A4N7C00	20	
9	LQP11A5N6C00	20	
10	LQP11A6N8C00	20	
11	LQP11A8N2C00	20	
12	LQP11A10NG00	20	
13	LQP11A12NG00	20	
14	LQP11A15NG00	20	
15	LQP11A18NG00	20	
16	LQP11A22NG00	20	
17	LQP11A27NG00	20	
18	LQP11A33NG00	20	
19	LQP11A39NG00	20	
20	LQP11A47NG00	20	
21	LQP11A56NG00	20	
22	LQP11A68NG00	20	
23	LQP11A82NG00	20	
24	LQP11AR10G00	20	

#### EKLM12UA

No.	Part Number	QTY. (pcs.)
1	LQN21A3N3D04	20
2	LQN21A6N8D04	20
3	LQN21A8N2D04	20
4	LQN21A10NJ04	20
5	LQN21A12NJ04	20
6	LQN21A15NJ04	20
7	LQN21A18NJ04	20
8	LQN21A22NJ04	20
9	LQN21A27NJ04	20
10	LQN21A33NJ04	20
11	LQN21A39NJ04	20
12	LQN21A47NJ04	20
13	LQN21A56NJ04	20
14	LQN21A68NJ04	20
15	LQN21A82NJ04	20
16	LQN21AR10J04	20
17	LQN21AR12J04	20
18	LQN21AR15J04	20
19	LQN21AR18J04	20
20	LQN21AR22J04	20

#### EKLM13UA

No.	Part Number	QTY. (pcs.)
1	LQG11A1N2S00	20
2	LQG11A1N5S00	20
3	LQG11A1N8S00	20
4	LQG11A2N2S00	20
5	LQG11A2N7S00	20
6	LQG11A3N3S00	20
7	LQG11A3N9S00	20
8	LQG11A4N7S00	20
9	LQG11A5N6S00	20
10	LQG11A6N8J00	20
11	LQG11A8N2J00	20
12	LQG11A10NJ00	20
13	LQG11A12NJ00	20
14	LQG11A15NJ00	20
15	LQG11A18NJ00	20
16	LQG11A22NJ00	20
17	LQG11A27NJ00	20
18	LQG11A33NJ00	20
19	LQG11A39NJ00	20
20	LQG11A47NJ00	20
21	LQG11A56NJ00	20
22	LQG11A68NJ00	20
23	LQG11A82NJ00	20
24	LQG11AR10J00	20

• Please use the products in this Design Kit for experiment or test production, but do not use for mass production. When useing for mass production, please order them after confirming detailed specifications by approving the appropriate individual specification sheet.

#### EKLM14UB

No.	Part Number	QTY. (pcs.)
1	LQP10A1N0B00	20
2	LQP10A1N1B00	20
3	LQP10A1N2B00	20
4	LQP10A1N3B00	20
5	LQP10A1N5B00	20
6	LQP10A1N6B00	20
7	LQP10A1N8B00	20
8	LQP10A2N0B00	20
9	LQP10A2N2B00	20
10	LQP10A2N4B00	20
11	LQP10A2N7B00	20
12	LQP10A3N0B00	20
13	LQP10A3N3B00	20
14	LQP10A3N6B00	20
15	LQP10A3N9B00	20
16	LQP10A4N3B00	20
17	LQP10A4N7B00	20
18	LQP10A5N1B00	20
19	LQP10A5N6B00	20
20	LQP10A6N2B00	20
21	LQP10A6N8B00	20
22	LQP10A7N5B00	20
23	LQP10A8N2B00	20
24	LQP10A9N1B00	20
25	LQP10A10NG00	20
26	LQP10A12NG00	20
27	LQP10A15NG00	20
28	LQP10A18NG00	20
29	LQP10A22NG00	20
30	LQP10A27NG00	20
31	LQP10A33NG00	20

#### EKLM15UA

No.	Part Number	QTY. (pcs.)
1	LQG10A1N2S00	20
2	LQG10A1N5S00	20
3	LQG10A1N8S00	20
4	LQG10A2N2S00	20
5	LQG10A2N7S00	20
6	LQG10A3N3S00	20
7	LQG10A3N9S00	20
8	LQG10A4N7S00	20
9	LQG10A5N6S00	20
10	LQG10A6N8J00	20
11	LQG10A8N2J00	20
12	LQG10A10NJ00	20
13	LQG10A12NJ00	20
14	LQG10A15NJ00	20
15	LQG10A18NJ00	20
16	LQG10A22NJ00	20
17	LQG10A27NJ00	20
18	LQG10A33NJ00	20

#### EKLM16UA

OTV /n ac \

No.	Part Number	QTY. (pcs.)
1	LQW1608A3N9C00	20
2	LQW1608A5N6C00	20
3	LQW1608A6N8C00	20
4	LQW1608A10NG00	20
5	LQW1608A12NG00	20
6	LQW1608A15NG00	20
7	LQW1608A18NG00	20
8	LQW1608A22NG00	20
9	LQW1608A27NG00	20
10	LQW1608A33NG00	20
11	LQW1608A39NG00	20
12	LQW1608A47NG00	20
13	LQW1608A56NG00	20
14	LQW1608A68NG00	20
15	LQW1608A82NG00	20
16	LQW1608AR10G00	20
17	LQW1608AR12G00	20
18	LQW1608AR15G00	20
19	LQW1608AR18G00	20
20	LQW1608AR22G00	20

#### EKLM17UA

No.	Part Number	QTY. (pcs.)
1	LQW1608A3N9D00	20
2	LQW1608A4N7D00	20
3	LQW1608A5N6D00	20
4	LQW1608A6N8D00	20
5	LQW1608A8N2D00	20
6	LQW1608A10NJ00	20
7	LQW1608A12NJ00	20
8	LQW1608A15NJ00	20
9	LQW1608A18NJ00	20
10	LQW1608A22NJ00	20
11	LQW1608A27NJ00	20
12	LQW1608A33NJ00	20
13	LQW1608A39NJ00	20
14	LQW1608A47NJ00	20
15	LQW1608A56NJ00	20
16	LQW1608A68NJ00	20
17	LQW1608A82NJ00	20
18	LQW1608AR10J00	20
19	LQW1608AR12J00	20
20	LQW1608AR15J00	20
21	LQW1608AR18J00	20
22	LQW1608AR22J00	20

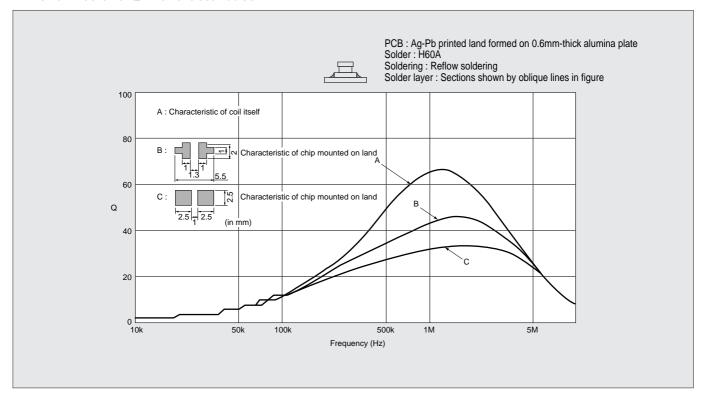
## EKLM21UA

No.	Part Number	QTY. (pcs.)
1	LQG21NR10K10	20 20
2	LOG21NR12K10	20
3	LOG21NR15K10	20
4	LQG21NR18K10	20
5	LQG21NR22K10	20
6	LQG21NR27K10	20
7	LQG21NR33K10	20
8	LQG21NR39K10	20
9	LQG21NR47K10	20
10	LQG21NR56K10	20
11	LQG21NR68K10	20
12	LQG21NR82K10	20
13	LQG21N1R0K10	20
14	LQG21N1R2K10	20
15	LQG21N1R5K10	20
16	LQG21N1R8K10	20
17	LQG21N2R2K10	20
18	LQG21N2R7K10	20
19	LQG21N3R3K10	20
20	LQG21N3R9K10	20
21	LQG21N4R7K10	20
22	LQG21C1R0N00	20
23	LQG21C2R2N00	20
24	LQG21C4R7N00	20
25	LQG21C100N00	20
26	LQG21C220N00	20
27	LQG21C470N00	20

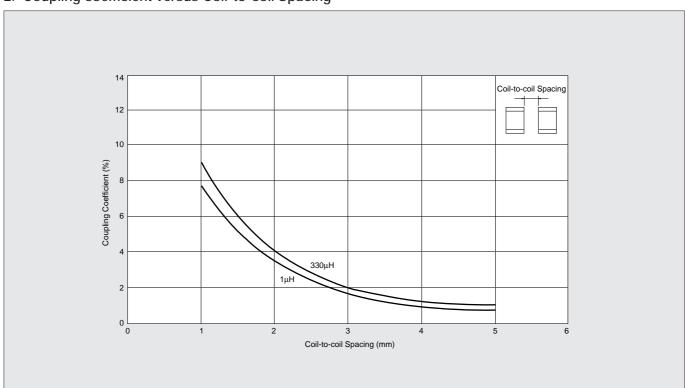
• Please use the products in this Design Kit for experiment or test production, but do not use for mass production. When useing for mass production, please order them after confirming detailed specifications by approving the appropriate individual specification sheet.

# Information of Chip Coil

# 1. Land Area and Q-F Characteristics



# 2. Coupling coefficient versus Coil-to-coil Spacing



#### ⚠ Note:

1. Export Control

(For customers outside Japan)

Murata products should not be used or sold for use in the development, production, stockpiling or utilization of any conventional weapons or mass-destructive weapons (nuclear weapons, chemical or biological weapons, or missiles), or any other weapons.

⟨For customers in Japan⟩

For products which are controlled items subject to the "Foreign Exchange and Foreign Trade Law" of Japan, the export license specified by the law is required for export.

- 2. Please contact our sales representatives or product engineers before using our products listed in this catalog for the applications listed below which require especially high reliability for the prevention of defects which might directly cause damage to the third party's life, body or property, or when intending to use one of our products for other applications than specified in this catalog.
  - Aircraft equipment
  - 2 Aerospace equipment
  - ③ Undersea equipment
  - 4 Power plant equipment
  - ⑤ Medical equipment
  - (6) Transportation equipment (vehicles, trains, ships, etc.)
  - 7 Traffic signal equipment
  - ® Disaster prevention / crime prevention equipment
  - Data-processing equipment
  - Application of similar complexity and/or reliability requirements to the applications listed in the above
- 3. Product specifications in this catalog are as of February 2000. They are subject to change or our products in it may be discontinued without advance notice. Please check with our sales representatives or product engineers before your ordering. If there are any questions, please contact our sales representatives or product engineers.
- 4. The parts numbers and specifications listed in this catalog are for information only. You are requested to approve our product specification or to transact the approval sheet for product specification, before your ordering.
- 5. Please note that unless otherwise specified, we shall assume no responsibility whatsoever for any conflict or dispute that may occur in connection with the effect of our and/or third party's intellectual property rights and other related rights in consideration of your using our products and/or information described or contained in our catalogs. In this connection, no representation shall be made to the effect that any third parties are authorized to use the rights mentioned above under licenses without our consent.
- 6. None of ozone depleting substances (ODS) under the Montreal Protocol is used in manufacturing process of us.



http://www.murata.co.jp/products/